Scanned and compiled by Underdogs for Home of the Underdogs, http://www.theunderdogs.org/

Romance of The Three Kingdoms

Instruction Manual & Historical Notes & References



Romance of The Three Kingdoms^{\mathbb{T}}

CONTENTS	Flood Probability26
	Population26
	Peasant Loyalty26
	Employed Generals27
Introduction	Number of Soldiers97
	Free Generals27
I. OVERVIEW	N. MAN DISPLAY COMMANDS
Keyboard Operation9	Move, Command 128
Animation9	War, Command 228
Loading the Game10	Send, Command 328
	Special Tax, Command 429
II SETUP AND SCENARIOS 2	Recruit, Command 529
Scenarios-13	View, Command 630
Selecting Number of Players18	Give, Command 731
Selecting a Master18	Flood Prevention, Command 832
Parameters18	Develop land, Command 932
computer Strength19	Train Soldiers, Command 1032
Computer Personality19	Search, Command 11_33
Viewing Wars Between Computer Controlled Masters19	Plunder, command 1233
Confirming Selections20	Build Castle, Command 1334
Starting the Game.20	Covert Action, command 1434
	Diplomatic Negotiations, command 1536
III. MAIN DISPLAY	Trade, Command 1637
Calendar23	Authorization, Command 1737
State and Region23	Wander, Command 1838
Master23	Pass, Command 19.39
Governor24	Other, Command 2039
Funds-24	
Rice-24	v GENERALS4,
Debt24	1. status41
Interest Rates25	2. Position-42
Number of Castles26	3. Loyalty-42
Number of Beautiful Women25	4. Age42
Number of Horses25	5. Body42
Land value.26	6. Intelligence43
2 Contraction of the second seco	man and the second an

and a strategy and

CONTENTS

- 19 - E

Romance of The Three Kingdoms[™]

	¥
7. Power43	D. Trick64
8. Charisma-43	E. Incendiary attack54
9. Luck-44	3. Retreat54
10. Experience-44	4. Surrender55
11. Soldiers-44	5. Standby55
12. Naval Ability-44	6. View-55
13. Jade Seal-45	
14. Animosity Towards You45	VII. WHEN A GENERAL IS CAPTURED 56
15. Service to You45	A. Behead.56
16. Your Daughter is His Wife46	B. Free-56
	C. Recruit56
VI EVENTS	
Seasonal Events-47	IX WHENA MASTER DIES
Spring47	
Autumn47	Chart RELATIONSHIP BETWEEN MASTER AND STATE
Natural Disasters47	
Floods47	X. HINTS
Plague47	
Earthquakes-46	
Locusts46	
Revolt46	IN CASE OF DIFFICULTY
VII. WAR	
	Appendix PRONOUNCING NAMES
Baffle Display49	
Placing Units and Supplies49	
Conditions for Victory50	
Battle Display Commands-51	
Move-52	
Chart MARKERS USED ON THE HEX SCREEN,52	
A. Normal53	
B. Swear and Move53	
C. Divide53	
2. Attack53	
A. Regular54	
B. Simultaneous attack54	
C. Charge-54	
A CONTRACT OF THE CONTRACT. OF THE CONTRACT OF THE CONTRACT OF THE CONTRACT OF THE CONTRACT OF THE CONTRACT. OF THE CONTRACT OF THE CONTRACT OF THE CONTRACT. OF THE CONTRACT OF THE CONTRACT OF THE CONTRACT	and the second of the second o
	Martin Martin States

CONTENTS

Romance of The Three Kingdoms

Characters		
1. Guan Yu, 78	23. Yan Liang, 88	45. Zhang Lu, 95
2. Huang Zhong, 78	24. Wei Yan, 88	46. Cheng Yu, 98
3. Sima Yi, 79	25. Jiang Wei, 89	47. Cheng Pu, 96
4. Zhou Yu, 79	26. Xu Zhu. 89	48. Dong Zhuo, 96
5. Zhu Ge Liang,80	27. Ji Ling, 89	49. Ma Su, 97
6. Cao Cao, 81	28. Yan Yan, 90	50. Ma Dai, 97
7. Sun Quan, 82	29. Huang Gai, 90	51. Ma Teng, 97
8. Zhao Yun, 82	30. Gong Sun Zan, 90	52. Mi Zhu, 98
9. Zhang Fei. 83	31. Cai Mao, 91	53. Wen Chou, 98
10. Ma Chao, 83	32. Gou Yu, Ql	54. Pang Tong, 98
11. Liu Bei, 84	33. Zhu Ge Jin. ୩	55. Pang De, 99
12. Lu Bu, 84	34. Xu Huang, 92	56. Meng Huo, 99
13. Yi Ji. 85	35. Xu Shu, 92	57. Lu Xun. 100
14. Yuan Shu, 85	36. Cao Hong, 92	58. Li Ru, 100
15. Yuan Shao, 85	37. Cao Ren, 93	59. Liu Yan, 100
<i>16.</i> Jia Xu, 86	38. Cao Pi, 93	60. Liu Qi, 100
17. Guo Jia, 86	39. Sun Gan, 93	81. Liu Zhang. 101
<i>18.</i> Kuo Tu. 86	40. Sun Jian, 94	62. Liu Chan, 101
19. Xia Hou Yuan,87	41. Sun Ce, 94	63. Liu Biao, 101
20. Xia Hou Dun, 87	42. Tai Shi Ci, 94	64. Lu Meng, 102
21. Gan Ning, 87	43. Zhang Song, 95	65. Lu su, 102
22. Guan Ping, 88	44. Zhang Liao, 95	

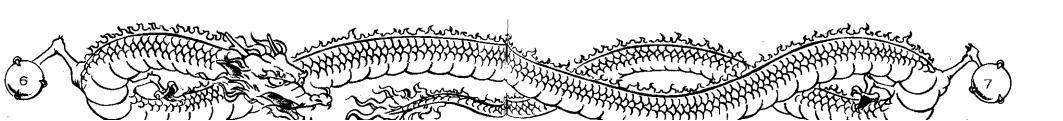
Chronolo	gical	Table	of	Romance	Of	The	Three	Kingdoms	103
INDEX									107

Romance of The Three Kinodoms[®] INTRODUCTION

China in 190 A.D. was nearing chaos. The Second Han Dynasty, which had ruled for the previous 165 years, was dying. Law throughout the country was not coming from the Emperor but from generals who grabbed paver where and when they could. At first no single general controlled more than a handful of states at most and many states were controlled by no one at all. As time went on a few generals managed to gradually expand their rule until by 215 A.D. China was divided into three kingdoms called Wei, Wu and Shu. the ruler of each desperately trying to consolidate the entire country under himself. This era is referred to as the Three Kingdoms Period. Romance of The Three Kingdoms is a simulation game that traces China from the chaos with which the Three Kingdoms began to its rule by one general.

The player takes control of a master, a general capable of commanding as many states as he can acquire, and, if successful, unifies Chine. As many as eight may play, but only one can succeed. There are five chronologically arranged scenarios. The first has China in its most disorganized period and the last has virtually all of China controlled by one of three generals. The precise requirements for success in each of these scenarios differs (see Setup and Scenarios (P.11-17)), but in all cases the goal is to rule as many states as possible. After the completion of any scenario but number five the game will automatically advance to the next. You may start the game at any scenario.

Koei's Romance of The Three Kingdoms is based on an historical novel of the same name written in the Fourteenth Century, which was in turn based on a more serious official work of history by Ch'en Shou (233-297 A.D.), who chronicled major historical events in China from 220 to 265 A.D. Your master strives to unite China. You must enlist the help of others, fight well and negotiate shrewdly. Without able and loyal subordinates you will not be able to win the game. Choosing good people and winning their loyalty will not be easy and all the able and loyal subordinates in the world will not help if diplomatic and military resources are not used well.



63

65 68 78

1. OVERVIEW

The first step to entering *Romance of The Three Kingdoms* is to select a master. Masters ere Warlord that have the ability to govern as many states (P.23) as they can acquire. All other generals serve masters, or are available to serve them. You, with your master and his subordinate generals, will strive to unify the'divided states of China There are five scenarios set in five successive time periods, with the nation growing slightly closer to unification in each scenario. The available masters in each scenario will differ, and so with the requirements for victory. As the country grows closer to unification the number of masters declines end 'so does the number of players. As many es eight may play the first two scenarios, but by the fifth scenerio only three will remain. Success in scenarios one through four does not mean the end of the game but merely continuation into the next scenario.

Normally, the screen will show the main display; which features a map divided into 58 states, and an information box. states will be shaded to show ownership, except for empty states which will be left blank. Each state will give one order a month so the more states you own the more commands you give. After all states heve given an order, one month will be considered to have passed. The older in which states give commends will change at random each month. When it is your turn to give en order you will be prompted by the computer. Hitting return will replace the information box with a menu. Entering zero will return the information box. To give en order simply enter the appropriate number end hit return.

When you go to war against another state, or are invaded, the main display will be replaced with the battle display. The battle display is in concept similar to the main display, but instead of a map of China a highly detailed hexagonal map of one particular state is displayed and the date to the right of the map rather more specialized. As on the main display, hitting return will produce a menu. To Give an order on the battle display enter the appropriate number; there is no need to hit return.

If a war is not over within a month, it will be carried on into the next month. If the war continues for more than two months you will be allowed to call in reinforcements from any states you own that borders the state where the war is taking place.

Should you become dissatisfied with the state or states you control and decide to abandon them, or should you be taken hostage by another *commander* but manage to

escape, it is possible to play es a wanderer. a master without a country. A wanderer can raise an army, take a state and continue to victory.

In this game there are a large number of Chinese names. They may appear intimidating to native English speakers at first, but most people soon get used to them. Test players have reported no difficulties as a character's name is usually presented With his picture and when giving orders you will be referring to characters by number rather then typing in whole names. Those interested in pronunciation please reed the appendix to this manual.

Keyboard Operation

Romance of The Three Kingdoms uses the keyboard and the carriage return key. The keypad may also be used. On the main display hit carriage return after entering orders, on the battle display return is not usually needed. When asked a Yes/No question (....(Y/N)?) you can respond with Y or N, or by entering 0 for "Yes" or hitting the carriage return key for "No". For details on use of the keyboard/keypad when moving units during battle, see the first part of chapter 6, War. When using the keypad, it is necessary on sane machines to press the "Number Lock" key.

Animation

Animation may be switched on and off using command 20, >Other< (P.39). on the main display. >Other< may also be used to end and save the game, and to control the length of time for which on screen messages are displayed.

I. OVERVIEW

Loading the Game

Two Floppy Disk Systems

After turning on power insert disk A into drive A (1) and disk B into drive B (2). Reset your computer and the game will begin automatically. Please note that when the game is terminated it will not be possible to exit to the operating system, so you will have to reset your computer before running other software.

If your computer has an EGA card in it you will be asked before the opening 'menu "Set Game to Color Mode? (Y/N)". If you say No the game will be played out in a high resolution black and White mode. If you say Yes the game will be played out in EGA color mode.

Do not reset or turn power off during play. Doing so may damage the disks.

- Do not remove the disks during play. Please Use command 20, >Other< (P.39) to stop game before removing the disks.

⁺ Two of your disks will be write protected, one will not be. Please do not remove or add silver protect seals. If you do you may find yourself unable to save games or in danger of doing damage to your disks.

Caution: Once you have used this product on a machine with a high capacity disk drive you may not be able to run it again on a machine of lessor capacity.

Hard Disk Users

To play Romance of Of The Three Kingdoms on systems with one or more hard disks and a floppy disk it is necessary to go through a short hard disk installation procedure and to produce a floppy disk that will be used to start the game. You will need at least 510KB of space on the hard disk and PC-DOS version 2.0 a higher.

To install the program to hard disk first see to it that your floppy disk drive (usually drive one Or A) is logged as the current drive and then insert game disk A. Next enter SAN

-AX, with X being the name of your hard disk drive. Thus If your hard disk is designated C, enter SAN_A C. Hit return and when "Complete" is displayed on the screen remove the A game disk from your floppy disk drive and insert the B game disk.

With the B game disk inserted in your floppy drive, type SAKB X. with X being the name of your hard drive. Thus if your hard drive is designated C, enter SAN-B C. Hit return and when Complete is displayed on the screen remove the B game disk from your floppy drive.

If you have made modifications to your operating system there is a chance the program will not run properly. For this reason you may want to make a game start disk containing unmodified DOS. To do this, follow the procedures below:

Take a new floppy disk and put it in your floppy disk drive. Use PC-DOS to format the disk. For double sided, double density disks and drives the command is: Format X: /4/S

For other drives the command is.

Format X: /S

In both cases the X is the name of the floppy disk drive.

Once the above procedures are complete, use the following steps to begin play:

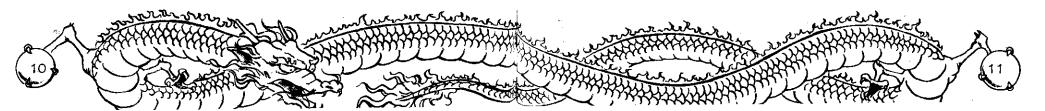
1. Turn computer power on. insert the game start disk in your floppy disk drive and reset the computer.

2. After DOS is running insert game disk A into drive A (1).

3. Change currently logged drive to hard disk.

4. Make sure you are in the root directory and enter SANGOKU.

The game should begin. When the game is finished, you will exit to the operating system.



II. SETUP AND SCENARIOS,

After the game has begun running but before play starts, it is necessary to go through a brief setup.

New Game/Load Date

If you wish to continue a game saved earlier 'select "2" for Load data. Otherwise, select "1" for New game.

Scenario Selection

Romance of The Three Kingdoms may be played with any one of five possible scenarios. They each present slightly different challenges. but are equally difficult. Since successful completion of scenarios one to four means continuation of the game at the next scenario until unification in scenario five, total play time will be shorter by beginning with a latter scenario. Remember, a master is a Warlord with the power to control as many states as he can acquire. In most scenarios most masters will start with more than one state.

Scenario 1: A Chaotic World

A. starting Dat	e
-----------------	---

```
189 A.D.
```

B. Historical Background

In 189 A.D., Ho Chin, a relative of the Emperor, plotted to murder the palace eunuchs with the help of masters Yuan Shao and Yuan Shu. However, the plan leaked out and the eunuchs, deciding the best defense was a good offense. murdered Ho Chin. All of this put the palace in a great deal of confusion. A general named Dong Zhuo took advantage of this to attack the palace and appoint himself emperor.

Afraid of Dong Zhuo and his rule, Yuan Shao, Yuan Shu. Cao Cao and a number of other masters fled the capital of Loyang. However, before long these generals grew tired of Dong Zhuo's overbearing tyranny and gathered together in Loyang again to overthrow him. Dong Zhuo, aware of great danger around him, moved his capital to Ch'angan after burning most of the city of Loyang to the ground. No masters were hurt in the fire.

C. Conditions for Victory

Your goal is to conquer any 30 states or more, and to rule either of two capital cities, Loyang (state 20) or Ch'angan (state 21).

Masters you can select

D. Heroes

Other Masters (not selectable)

Kor	ng Rong	#8. #9
Goi	ng Zan	#3
Tac) Qian	#10. #11
Na	Teng	#25, #26
¥a:	ng Lang	#31
Li	u Yao	#28
	Master	Master's States
	Cao Cao	#7
	Sun Jian	#41
	Liu Bei	#14
	Yuan Shao	#4. #5
	Yuan Shu	#37. #38
	Liu Biao	#39. #40
	Dong Zhou	#18. #19, #20. #21
	Liu Yan	#47. #48, #49
		الم (س

13

Scenario 2: The Emergence of Cao Cao

Master

195 A.D.

B. Historical Background

In 192 A.D., Governor Wang Yu convinced the deceitful Lu Bu, Emperor Dong Zhuo's right hand man, to assassinate Zhuo. Zhuo's death led to a power vacuum with every master in the country trying to become emperor. The struggle became violent and many deaths resulted. Sun Jian was killed during the fighting with Liu Biao and was succeeded by his son. Sun Ce.

In 198 A.D. Cao Cao killed Lu Bu and laid the foundation for the future Wei Dynasty.

C. Conditions for Victory

Your goal is to conquer more than 30 states and to rule either of two capital cities, Loyang (state 20) or Ch'angan (state 21).

D.Heroes

Masters	you	can	select
---------	-----	-----	--------

Cao Cao	#13. #19. #20
Sun Ce	#28, #32
Liu Bei	#10, #11
Yuan Shao	#4. #5
Yuan Shu	#29. #30. #37. #38
Liu Biao	#39. #40. #41. #42
Liu Zhang	#23. #47. #48. #49. #50
Yu Bu	#6. #7

Master's States

Other Masters

Master	Master's States
Gong Zan	#2. #3
Yang Feng	#12
Li Jue	#21. #22
Wang Lang	#31
Ma Teng	#24, #25, #26, #27

Scenario 3: The Opening of a New Age

a Starting Date

201 A.D.

B. Historical Background

In 199 A.D., Yuan Shao won an important battle against Gong Zan and steadily extended hi power north. During this time. Liu Bei was wandering, taking shelter with Yuan Shao sometimes and with Liu Biao at others. Sun Ce, who succeeded Sun Jian, was assessinated at the age of 26, and in turn was succeeded by his younger brother Sun Quan.

The whole empire was in a state of confusion. Yuan Shao had so many northern states that he was know" by this time as the Wolf of The North. Cao Cao wanted these states and made up his mind to take them.

c. Conditions for victory

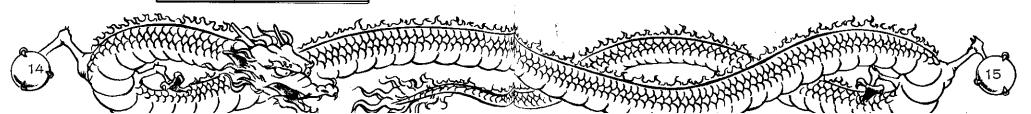
Your goal is to rule more than 40 states.

D. Heroes

Masters you can select

Master	Master's States
Cao Cao	#6. #7. #12. #13. #19. #20
Sun Quan	#28, #31, #32, #33
Liu Bei	#37
Yuan Shao	#1, #2, #3, #4. #5. #18
Liu Biao	#38, #39, #40, #41, #42, #43, #44
Liu Zhang	#45, #46, #47, #48, #49, #50, #52
Ma Teng	#24. #25. #26. #27

There are no other masters in this scenario



A. Starting Date

Scenario 4: The Battle of Red Wall

A. Starting Date

208 A.D.

B. Historical Background

Yuan Shao was killed in battle and Cao Cao defeated Yuan's sons, Yuan Shang and Yuan Tan so Cao Cao came to dominate the North. Liu Zhang and Sun Quan dominated the South, but Liu Bei was unable to firmly establish himself anywhere.

In 207 A.D. Liu Bei recruited Zhu Ge Liang as a military advisor. **Together** they took the region of Jingzhou, states 37, 38, 39, and 40. The newly powerful Liu Bei allied himself with Sun Quan and fought Cao Cao in 208 A.D. in what became known as The Baffle of Red Wall. This battle signified the start of the ultimate phase of the Three Kingdoms Period.

c. Condians for Victory

Your goal is to rule more than 40 states.

D. Heroes

Masters you can select

Master	Master's States
Cao Cao	#1, #2, #3, #4, #5, #6, #7.
	#9. #12. #13. #16. #18. #20.
	#21
Sun Quan	#28. #31. #32. #33. #34. #35.
	#36
Liu Bei	#37. #38. #39. #40
Liu Zhang	#46. #47. #48. #49. #50, #51.
	#52. #53
Na Teng	#24, #25, #26, #27

Other Masters

Master .	Master's States
Zhang Lu	X22. #23, #45
Liu Du	#44
Zhao Fan	#43
Jin Xuan	#42
Han Xuan	#41

Scenario 5: The Age of Tha Three Kingdoms

A. Starting Date 215 A.D.

B. Historical Background

Sun Quan and Liu Bei won the Battle of Red Wall and started to build up their respective power bases. The country was effectively split into three parts: The Wei Kingdom of Cao Cao, the Wu Kingdom of Sun Quan, and the Shu Kingdom of Liu Bei. The field has been narrowed down to three masters and their generals. The only question is which one of these three will defeat the other two and unify China.

C. Objective

Conquer the whole empire.

D.	Hero	es		
Ma	asters	you	can	select

Master	Master's States
Cao Cao	#1, #2, #3, #4, #5, #6, #7,
-	#8, #9, #10, #11, #12, 13#.
	#14, #15, #16, #17, #18, #19,
	#20. #21. #22. #23. #24. #25.
	#26. #27. #28. #29. #30. #37
Sun Quan	#28, #31, #32, #33, #34, #35,
	#36, #39, #41, #43, #55, #56,
	#57. #58
liu Bei	#23. #38. #40. #42. #44. #45.
	#46. #47. #48. #49. #50. #51.
	#52

Other Masters

Master	Mæsterls	States	
Yong Koi	#53.	#54	



Selecting Number of players

As many people may play as there are available masters in a scenario. When prompted, please enter number of players. If 0 is entered the computer will play a demonstration game against itself. To end the demonstration game press the Esc key.

Selecting a, Master

After selecting a scenario each player must choose a master. The screen will display the portraits of available masters and the basic values of the parameters that define each master's personality. Masters not controlled by a human player will be controlled by the computer. When a master has been chosen the player's number will appear by the masters name.

The strength of a master's situation at the beginning of the game varies according to the scenario being played and the master's parameters. It is possible to win with any hero and, though no hero can guarantee victory, the game is easier with a hero who starts out in an advantageous position. Thus, in the latter two scenarios Cao Cao and Sun Quan are in very strong positions while it would prove extremely difficult to unify China in scenario one with Liu Bei, who starts in a very disadvantageous position. Simply checking this manual under Scenarios to see how many states a master owns at the beginning of the game is as good a gauge of success as any.

Parameters

A master's personality is governed by five parameters : Health, Intelligence, Power, Charisma, and Luck, each with a maximum value of 100 points. The higher the value, the stronger the parameter. However, these values are not set in stone and can be changed both during play and setup. During setup the screen will display a list of parameters for each hero and next to each parameter a rapidly and randomly changing number. Hitting the space bar once will set the first parameter, hitting it again will set the second and so On. By hitting the space bar five times you will have set all a master's parameters. The numbers are random but weighted so that you'll find the parameters you have set will tend to be close to the basic parameters displayed in the previous screen. If dissatisfied you will be offered a chance to try again. The trick is to remember that you can not change only one element and it is nearly impossible to get really high values for all parameters. Thus, you will have to decide which parameters you value most and which you would be willing to sacrifice, say intelligence over charisma (P.43).

Computer Strength

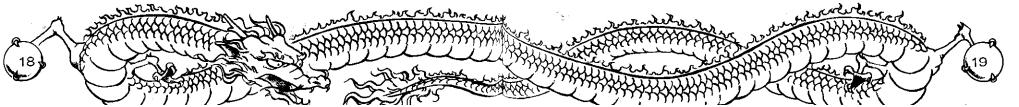
When asked to select computer strength, enter a number from one to ten. The greater the number the more resources computer controlled masters will start with, the smarter they'll be in battle and the worse natural disasters (P.47) will become. Entering one will produce a game plenty challenging. especially for beginners, while ten will produce a living nightmare for even the most advanced players.

Computer Personality

You may set the computer's personality as either warlike or rational. Warlike means computer controlled masters will attack frequently, even recklessly. When set to rational, computer controlled generals don't become pacifists. They wait to attack until they see an almost certain victory. The game' is significantly more difficult to win with the computer set to a rational personality.

Viewing Wars Between Computer Controlled Masters

Heroes not controlled by a human player are controlled by the computer. During the course of the game, computer controlled masters will frequently invade each other. If you select to watch, the main display will change to the battle display and you will see these battles in great detail. If you elect not to watch, the results will be displayed on the main display. Observing others' battles can be entertaining but it will extend playing time a great deal.



II. SETUP AND SCENARIOS

Romance of The Three Kingdoms

III. MAIN DISPLAY

Confirming Selections

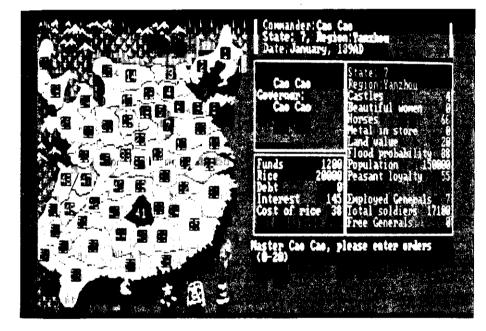
At the end of the setup phase you will be asked if you would like to change any of the selections made. If so, you will be offered a menu that lets you change from a new game to a continuation of an old one, change scenarios. heroes or the computer's Strength. You will also be offered the option of making no change at all.

Starting the Game

Pressing any key after confirming satisfaction with current selections will start the game.

and the second s

Except during battle, the game will be played out on the main display. The left hand side of the main display is taken UP with a map of China while the right displays information about your state or the state You are viewing.

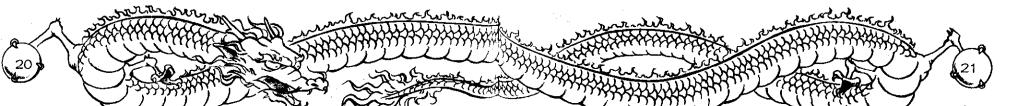


1. Commander

2. state

Master giving orders.

The state to which the data pertains. Identical to state listed above display except when display has been called with View command. See Commands for details.



III. MAIN DISPLAY

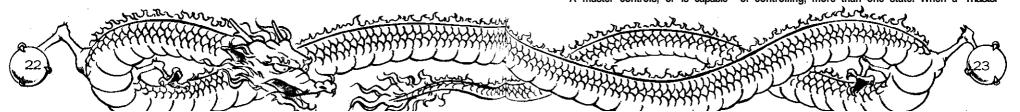
Romance of the Three Kingdoms

3. Region	Name of region in which state is located.	17. Flood Probability	Chance (%) of flood (P.47) occurring.
4. Date	Current date.	18. Population	Total population of the state.
5. Master	Owner of the state. Except when display has been called with command $6 > View < (P.30)$.	19. Peasant loyalty	Loyalty of peasants to the governor.
	identical to commander.	20. Employed generals	Number of generals serving the governor.
6. Governor	Administrator of the state.	21. Total soldiers	Sum of employed generals' (P.43) forces.
7. Funds	Cash available.	22. Free generals	Number of generals openly in the state who serve no master.
6. Rice	Rice available.	Calendar	
9. Debt	Money owed to the merchant. Other debts do not show up here,		top of the display the month and year are displayed. endar. January to March is spring (P.47). April to June
10. Interest	Rate of interest currently being charged by the merchant.	is summer: July to September is master will get old in spring, and	autumn (P.47): and October to December is winter. The I military funds and food will be collected in autumn. At ere may be a disaster such as plague, locusts, or flood.
11. cost of Rice	Amount of rice that may be bought per unit of gold.	See chapter 7, Events, for detail	
12. Castles	Number of castles in the state.	State and Region	
13. Beautiful Women	Number of beautiful women in the court available to present-as gifts.	fifteen regions, each region conta	regions have names. The map is divided into a total of aining several states. There are some variations among to be fairly uniform in terms of flood probability, peasant
14. Horses	Number of horses available to give as gifts.	loyalty, availability of metal and	so forth. It can be useful to know what kind of regions mand can provide a map which shows each region and
15. Metal in store	Amount of metal available to make weapon (P. 44) from.	gives a written description of it.	
16 Land value	Value of land in the state	Master	

16. Land value

Value of land in the state.

A master controls, or is capable of controlling, more than one state. When a master



III. MAIN DISPLAY

doss not personally control a state, he gives orders to the general (appointed governor) who controls it for him. All masters are generals though not all generals are masters. The terms "hero" and "master" are completely interchangeable.

Governor

When a master is not personally in a state a governor will be automatically appointed for him from among subordinate generals. Subordinates with charisma (P.42) and high loyalty will be selected. States you own but aren't in, you administer by giving orders to the state's governor. Should a governor defect to another master he will take the state with him, so bs careful to maintain your governor's loyalty. Should you have so many states that giving orders to each governor individually is burdensome you may authorize a governor to administer a state without orders from you. Use command 17, >Authorization< (P.36) to bestow and remove authorization. Command 17 can only be given from the state the master is in.

Funds

Funds refers to cash on hand-money that may be used for flood prevention work, development projects, war, and a variety of other things. At the beginning of autumn each year (July to September) taxes are collected and added to funds. The amount of taxes collected will reflect conditions in the stats, the population, the value of land and the loyalty of the people. Funds may also be increased by selling rice or obtaining loans from the merchant or from other masters.

Rice

Rice is collected in autumn every year as part of taxes. The amount of rice collected will vary with the same factors that affect the amount of money collected. Rice may also be obtained from ths merchant or other masters. It is as essential as money during war. You should keep as large a stock of rice on hand as you can afford.

Debt

Money can be borrowed from the merchant with command 16 >Trade< (P.37). Debt is the sum owed the merchant and is equal to the loan plus interest. Every autumn (P.47) the computer will automatically take from your funds to pay your debts. If you do not have sufficient funds to cover the debt the loan will be carried over to the following year. The figure displayed for debt does not include the value Of loans taken from other masters, which you must remember yourself. Loans from other masters bear no interest so only the principal need bs returned.

Interest Rates

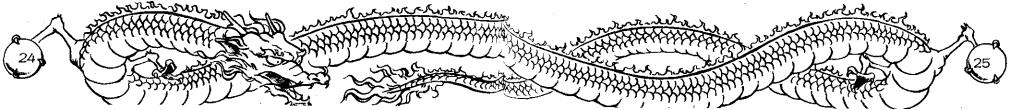
Interest rates are posted by the computer every year in the spring (P.47) but they are not the same in all states. The price of rice is set in line with the interest rate, thus helping to make it possible to repay debt by selling rice.

Number of Castles

A castle functions as a town. More castles means economic power. More economic power means more tax. You can build additional castles with command 13, >Build Castles< (P.34).

Number of Beautiful Women

During the period of Chinese history in which *Romance of The Three Kingdoms* is set it was common for a master to give court ladies as gifts to generals he wished to recruit. In the game too, beautiful women may be given to generals you wish to recruit using command 6, >Recruit<(P.29). No state will have any of these court ladies in the beginning but they may be obtained with command 12, >Plunder<(P.34). Plunder does not, however, assure you of finding beautiful women. Some states have many. some have few, some none at all.



Number of Horses

Like ladies, horses may be given to generals as gifts. From the beginning of the game each state has a set number of horses and this figure can not be increased.

Land value

Land value refers to the agricultural productivity of the state and has a greet influence on the amount Of tax collected each fall. Land value may be increased with command 9, >Cultivate< (P.32) but may not exceed a maximum value of 200 points.

Flood Probability

There are two major rivers in China, the Yellow River and the Yangtze river. Floods occur frequently in the summer and states close to these rivers may suffer serious damage. The probability of flood (P.47) increases three points during the summer, and further rises with damage from previous floods. The chances of flood may, however, be lowered with command 8, > Flood Prevention< (P.32).

Population

Population is the total number of people in the country excluding soldiers. The size of a state's population directly affects its productivity. A small population means less money and rice at tax time. Population will increase 20% in the spring (P.47), but decline when you recruit soldiers with command 5, >Recruit< (P.29).

Peasant Loyalty

Low peasant loyalty means reduced productivity and increases the chances of both plague (P.47) and revolt (P.48). Natural disasters (P.47) the levying of special taxes,

plunder and trading land with other masters will lower loyalty. Loyalty will also decrease automatically et the end of every season. However, it may be increased by giving the people rice or gold with command 7, >Give< (P.31). Loyalty may not exceed 100 end anything below 70 is cause for concern.

Employed generals

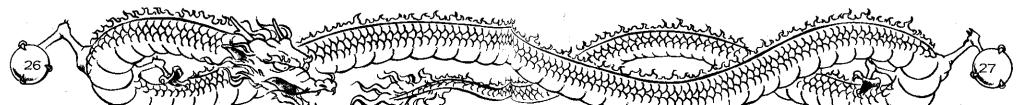
Employed generals are the governor's (or master's) subordinates. It is these generals and their troops who fight wars and carry out other tasks. The maximum number of generals that may be in a state is 28. However, it is not wise to put too many generals in one state at a time. As a rule, a maximum of 15 is best.

Number of Soldiers

The total number of soldiers under all generals in a state equals the total number Of soldiers in that state. That number has a very direct bearing on a state's military power. You can increase the number of soldiers with command 5, > Recruit< (P.29). The number of soldiers will decrease if casualties are suffered during a war or if natural disaster (P.47) strikes.

Free Generals

There are two types of generals: employed, who serve a master. and free, who do not serve anyone. Some free generals are known publicly, others are hidden. The number beside Free Generals refers to free generals who are known to others. Hidden generals can be found with command 11, >Search< (P.33). In order to succeed in *Romance of The Three Kingdoms* you will need as many generals as you can get. Free generals in your own state can be won more easily than those in other states (P.23). A large number of free generals indicates that a country has great potential power. See Chapter 5. Generals. for more details.



Romance of The Three Kingdoms

IV. MAIN DISPLAY COMMANDS

Hitting return on the main display will produce a command menu and entering zero on the command menu will return the main display to the screen. Commands are entered by typing in the appropriate number and then hitting return.

Command 1, > Move<

Command 1 allows you to move generals, together with their soldiers, to any empty state or bordering state owned by you and not at war. If you move to an empty state, you gain that state automatically. If you move during winter some of your soldiers will freeze to death. Since troops carry rice and gold with them when they move you can also use this command as a nearly risk free way to move supplies between neighboring states. It is not possible to move in northern states during winter.

Command 2, > War<

""War" is the command you use to invade a neighboring state. After entering command 2 you will be asked to choose the generals you will send in to fight, appoint a commander-in-chief among the generals and determine the amount of gold and rice you will give the invasion force to use. The screen will then change to the battle display, on which the war will commence. Note that you cannot attack a state at war with a third master. If a war is not over inside a month (30 days) it will be continued the following month. See chapter 6, War, for more details.

Command 3, > Send <

Send is used to move rice and gold from one of your states to another. Note, however, you may not send to or from a state at war. No general accompanies the transport party so the risk of theft by either an enemy or bandits is great, especially if a great quantity of goods is being sent or if the distances involved are large. If you wish to send supplies to one of your states (P.23) at war use command 2, >War< (P.28) to send in a general from a bordering state heavily laden with supplies. To move a large quantity of goods to a neighboring state safely use command 1, >Move< (P.28) to send a single general, together with his troops, to the state carrying the goods.

During winter the northern half of the country experiences extreme cold so you cannot use command 3 in northern states (P.23), nor can you move supplies any other

Command 4, > Special Tax<

Shwld you get into financial trouble command 4 allows you to impose a special, temporary tax. Command 4 cannot be wed in autumn (P.47) when regular taxes are collected and may only be given once a year. Loyalty of the people in the state effected will decrease every time special taxes are imposed.

Command 5, > Recruit<

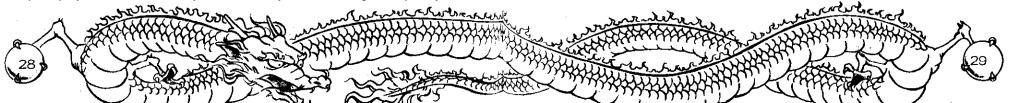
Recruit has three separate uses; employing generals, enlisting men for the army and redistributing soldiers among generals.

A. Recruiting Generals

You can recruit both employed and free generals. If you manage to recruit a general who has been appointed governor his state will become yours. Most of the other generals in that state will come over to you, though a few with a great deal of loyalty to the old master may leave the state. Command file can also Lx useful in was lasting more than a month, since you can use it to pick up generals fighting against you.

Command 5 can only be given by the master himself, so you cannot give it from a state the master is not in. A general you have recruited from another master's land will come to your state unless he is a governor. If a governor, he will stay in place and continue to serve as governor, but under you rather than the old master.

To recruit a general send gifts suitable to your target's personality. Use command 6, >View < (P.30) to asses loyalty When you go after generals in service. look for those with low loyalty and, ideally, large numbers of troops. Following is a description of the



IV. MAIN DISPLAY COMMANDS

options available under command five.

a. Write a letter. The chances of success are fairly low, but it costs nothing.

b. Send money. This will be most effective with the less bright generals.

c. Send a horse. This is highly effective for both generals with low charisma+P.42) and those with great power (P.42).

<u>d. Send a woman.</u> This will especially please those with high power but lower intelligence (P.42) Women can only be obtained by >Plunder<, command 12.

e. Visit in person. This is the most effective way to win generals with less power but high intelligence. However, should you jaunt off to some remote land, there is a very real risk of your being caught by the enemy.

B. Recruiting soldiers

You can hire soldiers from among the peasants in your state and allocate them to yourself or your generals. Each general may have a maximum of 20,000 soldiers. You need to pay 10 points of money and 100 points of rice for every 100 soldiers you employ. However, if the population is less than the total number of soldiers+P.44) you will not be allowed to recruit more soldiers.

C. Reorganization

In order to redistribute soldiers among the generals, first reduce the number of troops under some of generals. These soldiers may then be redistributed to other generals.

Command 6, >View<

View is used to obtain information on states, generals and regions. All information is free though obtaining information about states and generals other than your own is counted as an order and means giving up the chance to do anything else that turn.

A. States

Detailed information on the social and economic conditions in any particular state and about the generals in that state. After selecting this option you will be asked what state to check and presented with another menu. You may chose to view;

a. Employed Generals. Generals under the governor in that state.

b. Attacking generals. If that state is at war data on the generals involved.

c. Free Generals. Generals who serve no master but who openly live in that State.

d. Wandering generals. Masters who have become wanders and are in that State

e. Generals, summary. Summary in chart form of all generals in that State.

<u>f. Social, economic status.</u> Produces a data chart for that state identical to the main display.

<u>g. View other state.</u> Use View to look at another state. You may look at as many states (P.23) as wish during one turn.

h. End View. Stops view. If you have been using View to examine other masters' states (P.23) your turn will end with End View. If you have been viewing your own states you will be allowed to give another order.

B. Summary of Territory

A table listing states under your command, their governors, and the States' economic and social condition.

C. Summary of generals

A table listing generals in the state, their position (P.43). parameters and other infwmation.

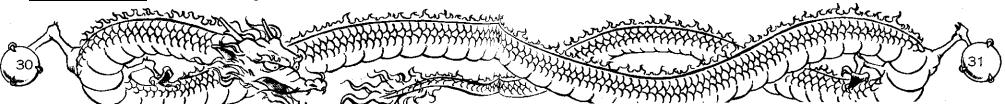
D. Regional map

The nation is divided into geographical regions. Knowing the sorts of regions your states are in can be a great advantage. The regional map will give you this information. You can give another order after viewing the regional map.

Command 7, > Give<

A. Give to the peasants

You can give the peasants money or food, which will increase their loyalty. Both will



be received equally gratefully. If you give more than 5,000 units of rice maximum value of rice is 100 your charisma (P.42) will rise.

B. Give to a general

You can give a general money, food, books. or women, which will increase his loyalty to you. Generals will often distribute part of the gifts they receive among their soldiers, thus raising the loyalty of the any. The generals prefer money over food. all other things being equal.

When you give books to a general, his intelligence (P.42) level will rise by one point so long as there is another general in the same state who has an IQ two points higher than the general to whom you gave the books. The books themselves will cost five points of money. If you give a women, especially to physically strong generals, their loyalty to you will sharply rise.

Command 8, > Flood Prevention <

Flood prevention work will lessen the probability of flood (P.47). The amount of increase in flood protection you get with every application of command 6 varies with the amount of money you allocate and the intelligence (P.42), luck (P.43) and experience (P.43) of the general you put in charge.

Command 9, > Develop Lend <

Command 9 is used to cultivate new fields in order to increase the productivity of your land, and thus its value. As with flood (P.47) prevention work. The results you get will vary depending on funds allocated and the general put in charge.

Command 10, >Train Soldiers<

1 W 21 🖌

Command 10 enhances the effectiveness of all soldiers in a state. It is the only way to increase military power without spending money.

Command 11, > Search <

Command 11 can be used to search for any of the things listed below. The more luck (P.43) and intelligence (P.42) the general conducting the search has the more likely he is to be successful. In order to conduct a search you will need between three and four units of money.

A. Metal

Search for metal to make weapons (P.44). You should use command 6, >View< (P.30) to check the regional map of the area before you execute this command for if a state has no iron deposits you have no chance of finding metal.

B. Funds

Search for a gold mine. If you are lucky enough to find one, funds will increase. Success will depend largely on luck (P.43). The regional map may provide some information, but only sane.

c. Personnel

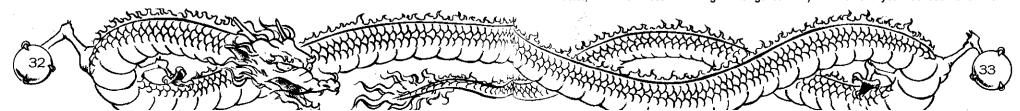
Search for hidden free generals (P.43). After locating a hidden general you should use command 5 to recruit him. If you succeed he will become your subordinates.

D. Jade seal

If no master has a jade seal, it means it has been dropped in one of the states (P. 23). You can search for the jade seal using this command.

Command 12, > Plunder <

>Plunder< allows you to have a general tear your state apart looking for gold, rice and females. Since plunder entails breaking into homes, stealing private property and dragging away women it displeases the people and their loyalty to you will drop sharply, as will your charisma (P.42). Your subordinate generals will react in different ways. Generals with high power (P.42) factors will be pleased and their loyalty to you will increase, while those with high intelligence+P.42) will lament your conduct and their



IV. MAIN DISPLAY COMMANDS

loyalty to you will drop sharply,

Command 13, > Build Castle<

Command 13 is used to build additional castles. If you enter this command and have the funds available, a hexagonal map of the state will appear. Locations where it is possible to erect a castle will be marked with an oval.

It will take about a year to complete construction of a new castle. While a castle is under construction, an X mark will appear on the hexagonal map. A castle represents a town where taxes are collected and serves as a defensive base when the state is under attack. For these reasons, it is generally worth investing in castles even though the initial price may be rather steep and the wait until completion long.

Command 14, > Covert Action <

Military means are not always the best way to achieve your objectives. Covert action allows you to send one of your generals against an enemy without all the risks associated with full-scale war. Generals may be sent on any of the following missions:

A. Spread rumors about the master

If believed, a nasty rumor about the master will lower loyalty among enemy generals.

B. Confuse the people.

Spread stories that will confuse the inhabitants and lower their loyalty to the master.

C. Set fire to the enemy's rice

Set the enemy state's food storehouse on fire. If successful you may destroy as much as one third of the enemy's food supply.

'You must, however, be careful with all these operations. If your agent is not skillful enough to deceive the enemy, or if there is a highly intelligent general in the enemy state, your Operation may be discovered before it is carried out. If so, your messenger will probably be executed and it is quite likely the enemy will seek revenge.

Covert action is a powerful tool. FM example, by constantly repeating bad rumors about hi master you may be able to lower a governor's loyalty enough that he will easily be swayed to defect to you. giving you a state without having to fight a war.

Command 15, > Diplomatic Negotiations <

Use Diplomatic negotiations to negotiate with other masters. Select the master you wish to negotiate with and send a messenger to the state the master is in. Success will depend partly on your charism&-P.42) and on the charisma, luck (P.43) and intelligence (P.42) of the messenger but mostly on your past dealings with the other master. if you have recently fought against him, failed to pay debts to hi, ignored his requests for negotiations or have recruited his generals, you will almost certainly be refused in any loans, for instance. If your charisma is low, or you send a messenger with an extremely low loyalty to a master with high charisma, it is quite possible your messenger will defect to the other master's side. It is also possible your messenger will be killed.

You don't need enemies if you can avoid them, especially powerful ones sitting on your borders. If using command 15, or command 6, >View< (P.30), you discover another master feels extremely hostile towards you. it may be worthwhile to do what you can to appease him.

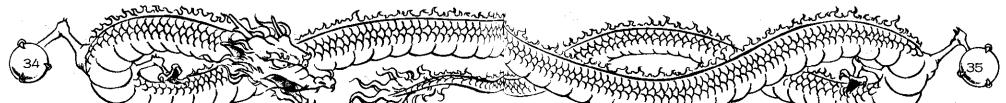
Under command 15 you have the following options;

A. Request loan

Ask to borrow money from another master. Unlike loans from the merchant, these debts bear no interest. If another master does not have the funds available to lend you the full amount you request, he may offer you a smaller loan. If you fail to repay the money or rice, the master from whom you borrowed will become very hostile. making it difficult to deal with him in the future. Debts to other masters will not be posted nor repaid automatically.

B. Repay loan

Though debts to other masters will automatically be repaid in the autumn this command allows you to pay them back earlier.



Use thii command to borrow rice from other masters. The conditions for borrowing rice are the same as for other debts.

D. Return rice

Rice borrowed from other masters will be returned automatically in autumn, but you can return it earlier.

E. Exchange land

If one of your states is located adjacent to that of another master, you may be able to exchange land with him. Should you have several states isolated from each other the ability to exchange land with other masters should help you unify territory.

To exchange land with another master both of you must have two states a more and the states to be exchanged must be adjacent. Note that when you exchange land the loyalty of people in both states will drop.

F. Propose marriage

You can offer one of your daughters to another master. If he agrees to marry her his hostility towards you will drop sharply. However, if you have attacked him, left him with bad debts or done similar things to him in the past, he may kill both your daughter and your messenger. If so, your charisma (P.42) as well as your luck (P.43) will decline. If you attack a state in which your daughter lives as the wife of a master he will kill her and your charisma and popular loyalty will similarly decline. However, when a master dies and is succeeded by one of his subordinates, previous marriage based relationships become irrelevant. A master can have more than one wife.

G. Give gift

Giving gifts is one way to lower another master's hostility towards you. You shold bear in mind that if another master's hostility towards you is less than 10 you are completely safe from attack and if it is zero you can demand land.

H. Military alliance

If successful, you can use this command to persuade a master to attack another third state with you. However, this does not mean he will help you should you get into trouble.

I. Armistice

After a war has exceeded a month. either master may call for armistice negotiations.

J. Demand land

If another master's hostility towards you becomes 0 you can demand land from him. He will not be able to refuse your request. However, you must give him 10,000 points of money, a jade seal (P.45) or one of your daughters. Conversely, if another master's service (P.45) to you reaches 100 he will be able to demand land on the same terms.

Command 16, >Trade<

You can do business with either a merchant or a weapons maker (P.44).

A. Merchant

You may take a loan from a merchant for up to 1,000 units cf money. Loans from the merchant bear interest at the rate posted on the main display. Your debt will automatically be paid back in autumn (P.47), though you have the option of paying back sooner. Merchants will also buy and sell rice at the posted price.

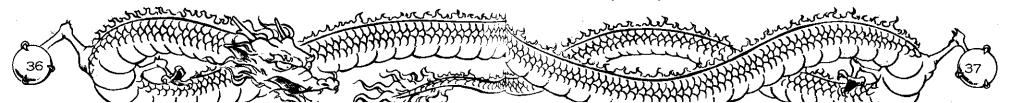
Merchants will always be available in states 4, 7. 10, 13, 20, 21, 28, 29, 37, 48, and 56, but in other states they will come and go. Merchants will tend to avoid states with low popular loyalty and low land values. Merchants will also tend to avoid southern states in Summer and northern states in Winter.

il. Weapons maker

Not surprisingly. weapons makers make weapons to enhance the army's fighting ability. To have a weapon made you must pay one unit of money and supply ten units of metal. The weapons makers will make weapons so long as you have the money and tie metal.

Command 17, > Authorization <

As the number cf states under your control increases, administering each one Individually may become a nuisance. Command 17 allows you to grant authorization tc a general to run his state without direct orders from you. The general will not only run the state on a day-to - day basis but will, if attacked, handle defense. You should make a



IV. MAIN DISPLAY CDMMANDS

policy of only entrusting states of little immediate strategic importance. Command 17 can also be used to remove authorization from a general and personally take control again. You may want to take advantage of this feature should a shift in events cause a previously insignificant state to become important, the arrival of a new neighbor. for example.

Command 17 must be issued from the state the master is in, but it costs no money and a second command may be given after it.

Command 18, > Wander <

Command 18 allows you, the master, to simply pack your things in a knapsack and abandon your state. Wandering is a last resort - useful if your state is extremely weak and surrounded on all sides by strong enemies. When you wander all the generals in states other than, yours will leave, generals in your state may accompany you but will be restricted to 500 soldiers apiece.

You can be forced to wander if you are captured during war by an enemy and then released or flee from a battle. If you become a wanderer during war, subordinate generals who fought with you will follow you. However, if you become a wander after being released by the enemy, no generals will follow you.

Since as a wanderer you own no states, a modified version of the main display will appear. The commands available to you as a wanderer are as follows:

A. Move

Used to move to a neighboring state. Every time you move, a number of volunteers will gather around you. You may place these men under any of your generals or command them personally. If the total number of troops in your army reaches 20,000 men, you will no longer be allowed to wander, you will be considered to have established a state with yourself as master. If you are in someone else's state at the time you will have to fight him first. See chapter 6. War. You run a risk of being captured when you start to move in an occupied state.

B. Settle

Take the state you are in as your own. You automatically settle when as a wanderer your army reaches 20,000 men but you can also settle by giving this order. When you are in an empty land establishing a new state is as simple as giving this order. If you are in

a state already belonging to another master, you will need to fight him. See Chapter 6, War, for details.

c. Seclude

Seclude yourself without worry that you will be detected. If you are secluded no volunteers will gather around you.

0. View

Almost identical to the View command on the regular main display. Use this command to see conditions in other states and check on your subordinates. You can give another order after using view.

E. Stop game

Allows game to be ended and/or saved to disk.

No commands other than the above are available to you as a wanderer, though as soon as you establish a new state the full main display with the full range or orders will return.

Command 19, > Pass<

Give no order to a state that month.

Command 20, > Other <

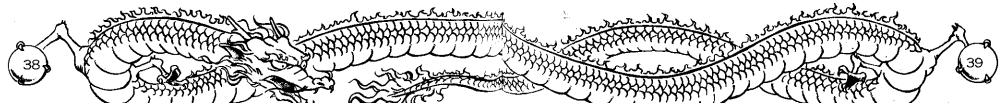
Use >otber< to give commands related to game operation but not play itself.

A. Interrupt Game

End and/or save the game. If you wish to stop playing mid-game, even if you have no desire to save the game. Please use Interrupt Game rather than simply cutting power to the computer. Otherwise you risk damaging your disks.

B. Sound On/Off

Sound may be turned on or off with this command. You may also control sound by



IV. MAIN DISPLAY COMMANDS

using the F1 and F2 keys. When prompted. F1 will turn sound off and F2 will turn it on.

C. Animation On/Off

Animation may be turned on or off with this command. Turning animation off will in no way effect game play. Animation may also be controlled using the F3 and F4 key. Where prompted, F3 will turn animation off and F4 will turn it on.

D. Display wait

You can vary the length of time messages are displayed. The default value is 6, the maximum value is 10. The greater the number the longer messages will be displayed.

Romance of The Three Kingdoms

v. GENERALS

All characters in the game are generals. Generals are mainly defined by their parameters, position and number of troops. The table below is an exhaustive list of the characteristics that make up a general. During the game this information can be obtained using Command 6, >View<(P.30). Points 14 to 16 are only relevant when the general is a master.

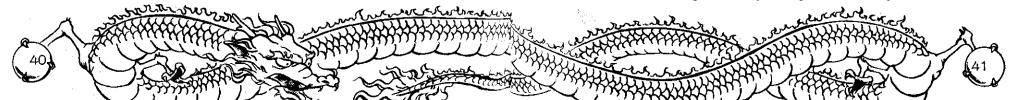
1	Status	Employed. Free, or Wandering
2	Position	Governor, Master, or None
3	Loyalty	Bond of Soldier to General or
		General to Master
4	Age	Age in years
5	Body	Health of a General
6	Intell.	Intelligence
7	Power	Military ability
8	Charisma	Leadership and persunsive abili
9	Luck	Luck
10	Experience	Experience in war. All generals
		start with none but may
		aquire (t.
11	Soldiers	Number, loyalty and ability of
		soldiers in a general's army.
12	Naval	A general rated Naval can cross
		water more easily than one
		not so rated.
13	Jade seal	Indicates that a Master has a
		inde seal
14	Animosity towards you	Strength of another Master's
		wish to harm you.
15	Service to you	Degree to which you are in :
		another Master's debt for
		favors done vou.
16	Your daughter is his wife	Your daughter is wed to
		that Master.

1. Status

λ.,

 \mathbf{k}_{T}^{2}

A general is either employed, free or wandering. A master who has left his state or states behind and is roaming the country looking for new territory is considered to be



wandering. Only a master may wander. A general who is not a master but works for a master is employed. A general who is not a master himself but serves no master is free. A free general becomes employed after being recruited by a master.

2. Position

A master can only directly control the state he is actually in. Any state belonging to a master that the master is not in is controlled by a governor who accepts orders from the master. This governor is automatically appointed by the computer from among generals in that state. One master may not serve another as governor. Generals who are neither masters nor governors are considered to have no position.

3. Loyalty

Loyalty is used to describe the bond between soldiers and their general or between a general and a master. Soldiers with low loyalty are likely to betray their commanders on the battlefield. Generals with low loyalty may betray the master they serve by defecting to another master. If this happens they also take the soldiers who serve under them. Generals who have been appointed governor who defect to another master give control of the state they had been entrusted to the new master.

4. Age

Life expectancy is largely predetermined, though luck (P. 44) and health affect it. Life expectancy appears nowhere on the screen, though a low number of body (P. 42) points together with advanced age indicates a general who may be nearing his end.

5. body

The number of body points indicates a general's health, with 100 indicating perfect health and 0 death. The number of body points does not influence the effectiveness of general's orders, either on the main or battle display. Plague will lower a general's health,

as will advancing age. New values for body will be pasted every Spring.

5. Intelligence

The greater a general's intelligence the more likely it is he will be able to successfully carry out covert missions against the opposition, search for needed materials, or administer a state well. You can increase a general's intelligence by giving him books with command 7, >Give< (P. 32) so long as there is another general in the state with two points more of intelligence. Intelligence may reach a maximum value of 100.

7. Power

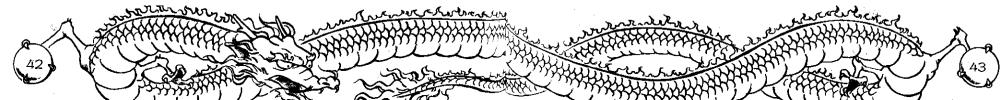
Power is a summary of a general's military abilities, and powerful generals are far more effective in combat than those who excel in other areas. A general's power will increase with every victory on the battle display but will decrease if he is taken hostage. Power may reach a maximum value of 100.

8. Charisma

Charisma has great bearing on a general's ability to conduct diplomatic negotiations and successfully sway other generals over to his side. Charisma is especially important for masters, who must influence others. Charisma will decrease when a general plunders or when his daughter is executed by an enemy. The only way to increase charisma is to accumulate a great deal of rice and then give virtually all of it to the peasants. Specifically, more than 5,000 units of rice must be donated with less than 100 left in stock. Chamisma may reach a maximum value of 100.

9. Luck

Luck plays an important part in nearly all game events. The maximum value for luck is 100.



10. Experience

Experience must be acquired, no one starts the game with any. Any time a general completes a task, be it leading men in battle or merely acting as a messenger, his experience level will rise. Experience is easier to increase than intelligence (p. 42) but just as valuable. The maximum value for experience is 100.

11. Soldiers

A general's military power is largely a function of his soldiers. When the number of soldiers in a general's army is displayed so will be the soldiers' loyalty to him and the weapons level of the army. This weapons level is given as a ratio of arms to soldiers.

Weapons, level may be increased by using command 11, >Search< to find metal and then hiring a weapons maker (command 16) to make weapons. Loyalty of an army to its general may be raised by giving gold or rice to him (command 7), since he will pass along some of this gift to his troops.

12. Naval Ability

Some armies are amphibious, others can cross lakes and rivers only with great difficulty or not at all. An amphibious army will be indicated as naval. Since many states have waterways running through them naval ability is greatly advantageous.

The following only apply if the general is a master :

13. Jade Seal

There will be an indication if a master has a jade seal, considered proof of princehood. A master with a jade seal is unlikely to be betrayed by subordinates and should find it easier to recruit generals. However, since all masters want a jade seal, its possession greatly enhances the risk of being attacked.

14. Animosity Towards You

A Master's animosity toward you increases when you do unpleasant things like murder his messengers or daughters, attack states belonging to him, recruit his generals, get caught burning or attempting to burn his food supplies and the like.

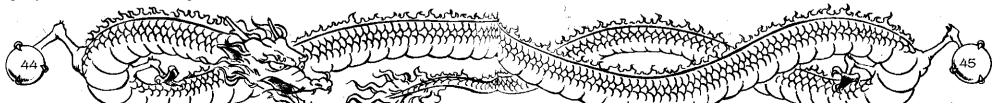
Animosity will decrease when you do nice things using command 15. >Diplomatic Negotiations< (p.35) like giving gifts, making non-interest bearing loans, or presenting daughters for marriage. Hostility ranges from 0 to 100. 100 is an intensely burning hatred of the sort that leads to rash attacks. 50 is neutral and lower than ten means you can be almost absolutely sure that he will not attack you. When your opponent's animosity reaches zero you are entitled to demand a state from him. This is also done using command 15. >Diplomatic Negotiations<. In exchange for the state you give him 10,000 units of money. a jade seal or one of your daughters in marriage must.

15. service to You

This indicates how much another master has done for you. Sending gifts, daughters or making loans means points. When another master's Service to You reaches 100, he may demand land. You cannot refuse, but you may decide which one of your states to give and pull your generals and their troops out of it before giving. You are also entitled to receive 10,000 units of in money, a jade seal or a wife.

16. Your Daughter is His Wife

If one of your daughters is one of another master's wives this will be indicated. If you attack, a state whose master is married to your daughter it is virtually certain that he will kill her. If he does, your charisma (p. 42) and the loyalty of your people will decline.



小潮 一般酸 とういう変化 シント

VI. EVENTS

During the course of the game the following events will probably occur with some regularity :

1. Seasonal Events

A. Spring

A. Spring (January to March) is the time when body (P.42) points are pasted and generals in poor health may die. This includes generals involved in fighting. If during war your commander-in-chief dies of sickness, all his subordinate generals become wanderers.

B. Autumn

In Autumn (July to September), taxes are collected, and all generals and soldiers are paid their salaries. If you don't have the funds to pay them sufficiently, those generals who are not very loyal to you may leave.

2. Natural Disasters

As many as five separate disasters may occur at the beginning of each season. Below are their descriptions:

A.Floods

Every summer, floods occur in the Yangtze and Yellow river valleys. Floods not only decrease the population and number of soldiers (P.44), but also lower land values and popular loyalty. The only thing you can do is to invest in flood prevention work, which will lower the probability of flood and lessen the severity of flood damage should flood occur.

B. Plague

Plague can occur at anytime throughout the year but is especially likely during cold

winters. Plague decreases the population, the number of soldiers (P.44), the loyalty Of the people and the health (expressed in body (P.42) points of generals. If peasant loyalty is high the likelihood Of plague (P.47) will decrease.

c. Earthquakes

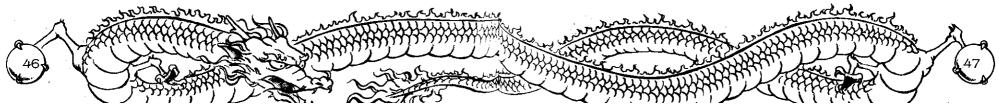
Earthquakes can occur at any time, in any place and there isn't a thing you can do about them. Major earthquakes, though rare, are strong enough to destroy castles, killing the generals within.

D. Locusts

Plagues (P.47) of locust appear during spring (P.47) and autumn (P.47). and cannot be prevented. Locusts will decrease the population. the number of soldiers+P. 44). land value, popular loyalty and other parameters as well. They will spread to surrounding areas the next season. In winter locusts die off, but in spring they cause enormous. damage, making them perhaps the worst disaster of all., If floods and locust occur at the same time, the locusts will die off before they can do, any harm.

E. Revolt

If the loyalty of the people in your state is low, revolt may occur. Temporary taxes. plunder or disasters will decrease loyalty so the possibility of revolt will rise. When revolts occur, the strong generals will manage to flee the state while the weak ones will be slaughtered by the people. As the loyalty of the people declines towards zero, revolt becomes more likely and the state becomes more difficult to govern.



Romance of The Three Kingdoms

VII. WAR

Battle Display

When you are attacked by another state, attack another state or, as a wanderer, attempt to establish yourself in a state already owned by another master, the screen will change from the main display to the battle display,

The first thing you need to do is select the generals to fight, appoint a commander-in-chief and give the invasion force money and rice. Next place your generals' on the battlefield. When you position a general you are also positioning his troops. Together a general and his troops are considered a unit. If you are the attacker you will also need to place your supplies.

Placing, Units and Supplies

The computer will ask you to place each general and then the any's supplies on the battlefield. You can only position generals and supplies where there are oval marks on the map. Move units about using either the keyboard or the key pad as in the diagram below. Pushing a key will move a unit one hex in the indicated direction. Units will blink until they are positioned. When you are satisfied with the location of a unit, hit the 0 key to leave it in that place. Units may not be stacked on top of each other. Supplies.

however, must be guarded and can share a hex with a friendly unit.

You are only allowed to place a maximum of ten generals on the map at one time, so if you brought more than that the excess generals will be placed in reserve. ii during the war the number of generals dips to less than ten. as will happen should one of your units be destroyed, the computer will ask you if you'd like to call in reinforcements. If You answer in the affirmative, you will be able to use generals originally selected but not yet deployed.

Conditions for Victory

The attacker has won when:

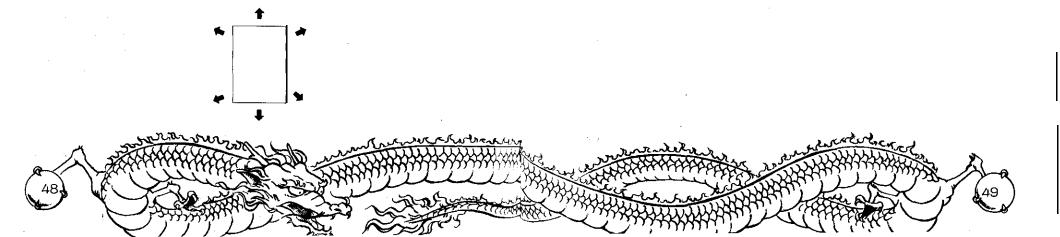
The enemy side runs out of supplies. He takes control of every castle on the map. There are no enemy generals left alive. He kills the enemy master, σ takes him hostage and then releases him.

The defender has won when :


He steals the enemy's supplies, or when they run out naturally.' He kills the enemy's commander-in-chief.

WHY - WE

1	llove	Nove Unit
2	Attack	Attack enemy units
3	Retreat	Whole army or units try to escape battlefield
4	Surrender	General surrenders to enemy
5	Standby	Do nothing but increase mobility for next turn
6	View	View report on generals and battle conditions







Battle Display Commands

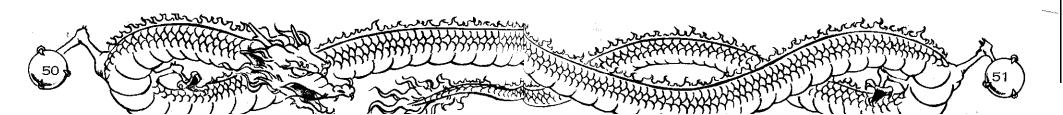
There are seven different commands that may be given on the battle display, most with their own sub-commands. Fellowing is a brief outline. All of these commands can be executed by simply entering the appropriate number, there is no reed to hit return.

1. Move

The amount and kind of movement a unit is capable of per turn is a function of unit type, the sort Of terrain the unit is on and the number of mobility points the unit has at any given moment. Most units will have around 6 points of mobility, but mobility will vary with the power (P.43) of the commanding general, the amount of training the soldiers have received and the amount of weaponry they are carrying, with heavy weapons being likely to lower mobility. Mobility will decline by 2 during winter. Application of command 10, >Train Soldiers< (P.33) on the main display will raise mobility.

Markers used on the Hex screen

Bits and the second seco



There are six kinds of terrain:

Plains. Requires mobility 2.

Mountains. Requires mobility 4.

Swamp. Mobility necessary to move into, 5.

River, lake of Sea. Naval forces require mobility 6, non-naval forces require mobility 10.

Castle. Requires mobility 3.

Hiihly Mountainous Terrain. Completely impassable.

There are four different types of movement

A. Normal

To move normally, enter 1 for Move and then select option 1. Normal move, from the Move menu. Use the main keyboard σ key pad to enter direction in the same way you did initially when positioning the units. You can continue to move until a unit runs out of mobility points for that turn. Thus if you are in plains and have mobility of 10, you can move five steps.

B. Swear and Move

You can often provoke an enemy located next to you into following and trying to overtake you by cursing him and then moving. If the other commander is less intelligent than your general he will take comments on his mother and other varied topics quite seriously. giving you a chance to entrap him or lead him away from his current position.

C. Divide

Divides a general's troops into two halves so the unit can attack an enemy from two sides at once. An attack of this sort allows you to inflict severe casualties on the enemy while keeping your own to a minimum. You must be next to the enemy you would like to surround before using Divide.

2. Attack

A. Regular

Your unit attacks an enemy unit, resulting in casualties on both sides. If the total number of soldiers (p.44) on one side becomes zero the remaining general will be usually be captured by the enemy, though in some cases a general may continue to fight alone or be killed.

If you catch an enemy general you must decide whether or not to kill him. If you kill him he will be dead and out of your way forever. If you let him live; you have the option of freeing him or enlisting his help as a subordinate.

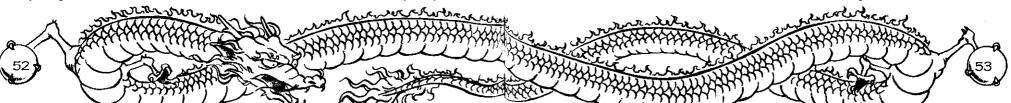
If you let an enemy general go he will leave the state. If he is a master he will stat wandering, or try to attack you as if nothing happened. If you make him your subordinate he will become part of your army like any other general. If he was captured when you were on the offensive he can be used in the war, but if he was caught when you were on the defensive he cannot be used in reserve. In any case, captured generals will not be very loyal. You cannot make another master your subordinate.

6. Simultaneous Attack

In a regular attack soldiers will fight the enemy in tight groups. minimizing casualties on your side but also the amount of damage, they inflict on the enemy. In a simultaneous attack the entire unit. or as much of it as possible. will charge the enemy. Casualties on both sides tend to be great. The most effective way to use Simultaneous attack is to surround the enemy first.

c. Charge

Just about everyone dies. Your unit will engage the enemy unit in hand-to-hand combat until one side loses all its soldiers. In order to charge y_{our} unit needs to have



some mobility. There is also a good chance you will not capture any of the enemy generals alive. If you are looking for hostages you might want to stay away from this command.

D. Trick

You can use this command to trap your enemy, but if the general carrying out the mission is not intelligent, the chances of failure are great If your trick succeeds, not only will the number of enemy soldiers in the unit you attacked decrease, but the enemy's mobility will become 0. The relative number of soldiers (P.44) in your unit and the enemy unit is nearly irrelevant. It is nearly impossible to capture an enemy general using this tactic.

E. Incendiary Attack

Use this command to sat a neighboring area on fire. If yw succeed, the fire will spread and your enemy will be forced to move, retreat or surrender. The enemy, including the enemy generals, may be completely destroyed. Fire will spread downwind and burn just about anything in its path, friend or foe, so you are well advised to check wind direction before applying this order. You cannot enter a hex where fire is burning.

3. Retreat

Have a unit retreat to one of your states (P.23) or to an empty state. You cannot retreat, when there is no place adjacent to go. If mobility is poor or the unit is surrounded by a large number of enemy soldiers retreat may prove impassible or result in the capture of large number of your generals. When a general retreats he only takes his unit with him, but when a master retreats he takes the entire army.

4. Surrender


You can order your generals to surrender to the enemy, where they will be taken as hostage.

6. Standby

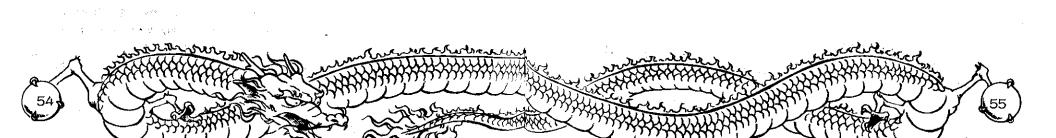
When a unit stands by it does nothing, but its mobility will be one point higher next turn.

6. View

View gives you detailed information on your own and opposing generals and on battle conditions. You can give another order after view.







the second of the second of

Romance of The Three Kingdoms

VIII. WHIEN A GENERAL IS CAPTURED

Generals may be captured during war or when they show up in a state owned by someone else, as they might if wandering, trying to recruit or on a covert mission. A master can dispose of a captured general in any of the following ways:

A. Behead

Waste the malefactor.

B. Free

If he is an ordinary general he will go about the country as a free general. If he is a master he will attempt to return to his own country. becoming a wanderer if he is not able to return. Should a master not be able to return to his own land the states he once owned will become empty.

c. Recruit

If he is not a master he can be made a subordinate. However, generals caught and then made subordinates needed to be treated with great care since their loyalty to you will be low while loyalty towards their former master will remain high.

If you, the master, are caught by the enemy you may be released if your charisma (P.42) is strong and your captor doesn't harbor any particularly deep hatred towards you. However, the chances of you being killed are very great. Even if you are lucky enough to be freed, you will lose all your lands and have to continue the game as a wanderer if you are unable to return to your state.

IX. WHEN A MASTER DIES

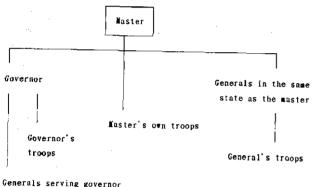
If a master dies, one of his subordinate generals will succeed him. When the master you selected dies, pick a suitable successor from among his subordinates. Should no subordinate be available the master's line is considered extinct and the game over. When a master passes away and is replaced loyalty towards the new master will be less than it was towards the old master, though the degree of difference will depend on the new master. The loyalty of some subordinate generals may become zero. These generals will go out on their own and become free generals(P.43) rather than serve the new master.

gi k trug a htt

CHART RELATION&P BETWEEN MASTER AND SUBORDINATE

X. HINTS

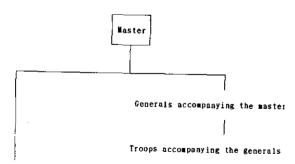
When a Master is Ruling One or More States



cenerals serving governor

Troops of generals serving governor

When a Master is Wandering



Troops directly serving the master

Romance of The Three Kingdoms is not difficult, but the sheer number of commands can make it intimidating at first. Below are some general suggestions.

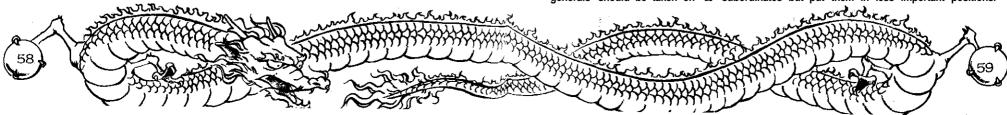
Start by picking a strong master in a strong situation. You might want to start with Cao Cao in scenario three. for example. Look at your state and see what problems it has. If the probability of flood (P.47) is high do some flood prevention work in the three months before summer. However, don't break yourself doing it. Spending more than three or four units of money on flood control at a time is not cost effective. Next, give some rice to the peasants in order to raise their loyalty if its low. After that develop new fields to raise land value. In fall, when you have a little more money, purchase 'supplies from the merchant. If the merchant is not available, cultivate more to raise your country's land value. Even though other masters may quickly go to war, raising land value is the first task you should undertake.

You may have noticed that you have an advisor. He is appointed automatically from among highly intelligent generals. If you have no advisor you should try and recruit a general of high intelligence(P.43), who will then serve as one. Though the advisor is not always right you should generally listen to what he says. The higher his intelligence (P.42) the better his advise.

After putting your own house in order, start thinking about expansion. Use view to check on the states (P.23) surrounding you. If you can find one with less than 100 units of rice and money it should be easy for you to take it, assuming of course you are better off. Your ideal target will have a large population (above 100,000) since a large population means you can easily increase productivity and recruit soldiers.

If there is a state significantly more powerful than you on one of your borders send gifts to that country through Diplomatic negotiations to reduce the master's hostility. You can also use Diplomatic negotiations to trick two strong states (P.23) into fighting and destroying each other.

When you attack another state it's difficult to know what the terrain is going to be like, so try to come in with twice as many soldiers as the enemy has. or slightly more soldiers and much better generals. When fighting on the hexagonal map try to concentrate all your generals on one target preferably the master if he is there. Captured generals should be taken on as subordinates but put them in less important positions.



X. HINTS

When attacking do not use Charge unless you are low on supplies and need to finish the war quickly. Charge will produce many casualties among your troops, but you will capture few if any enemy generals. However, if you are running low on supplies and need to wipe Out the enemy quickly. this may be an acceptable price to pay.

War, however. is not the only means of expanding your territory. One of the best ways to expand is to find an enemy governor with low loyalty and Recruit him. Don't forget you can use Covert action to lower the loyalty of a governor. Another diplomatic option is to reduce a master's hostility towards you to zero by sending gifts and doing favors. When hostility towards you reaches zero. you have the right to demand land, though you will have to pay for it.

As you conquer states. you will find yourself with new subordinate generals. Look at these generals closely. Generals with a loyalty of less than 50 are nearly useless, but loyalty can be raised with Gifts. As you expand be sure to use your generals effectively. Send the strong ones to fight, the intelligent ones to less developed states to enhance productivity and use those with high intelligence as messengers during diplomatic negotiations. Well-rounded and highly loyal generals with no particularly distinctive characteristics can always be used as autonomous governors in less strategically important states.

Romance of The Three Kingdoms

(XI. END GAME

In order to end a game in progress from the main menu; enter command 20, > Other<(P.39) and select Interrupt. If wandering, select 5, >Stop Game<. If you want to save the game so that you can resume play at sane other time select answer "Yes" when asked "Save game to disk". Please do not simply remove your disks since the risk of damaging them is real.

If you ran the program under Koei's operating system, as would be the case if you booted your machine from the A game disk, it will be necessary to reset your machine after a game has been terminated and before running other Software. If you are playing from a hard disk you will be returned to the operating system once the game is over.

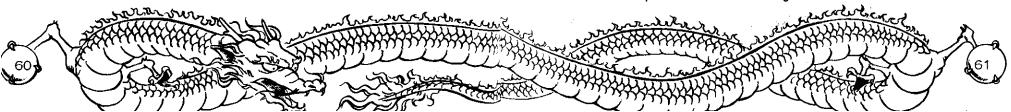


In case of difficulty with this product please contact Koei Corporation. The address

is :

Koei Corporation 20,000 Mariner Avenue Suite 100 Torrance. CA 90503 ATTN : User Support Our phone number is (213)542-6444. Business hours are 9 : 00 AM to 5 : 00 PM Pacific time, Monday through Friday.

This product has been produced using Microsoft C Compiler from Microsoft corporation and PLINKS6 pluf from Phoenix Technologies Ltd.



appendix PRONOUNCING NAMES

There is a basic problem putting Chinese names into English. The two languages use a fundamentally different kind of pronunciation. English is a stress accented language while Chinese is pitch accented. In English the word "facility" is pronounced by stressing the "fa" sound more heavily than the rest of the word. Try saying "facility" with stress on "cility" and the result is unintelligible even though the component parts of the wad are being pronounced correctly.

Chinese uses tone rather than stress. The words for 'buy" and "sell", for example, are identical except for changes in voice tone (pitch) when pronounced. There are systems for writing these changes in tone using regular Roman characters and accent marks but they require a great deal of training to use properly.

In producing Romance of The Three Kingdoms, Koei has compromised, using a system called Pin Yin but no diacritical marks. Chinese speakers should be able to reconstitute names as they appear in the game into Chinese with **little** problem but non -Chinese speakers have been spared strange squiggles and, at least as much as possible, completely counter-intuitive spellings.

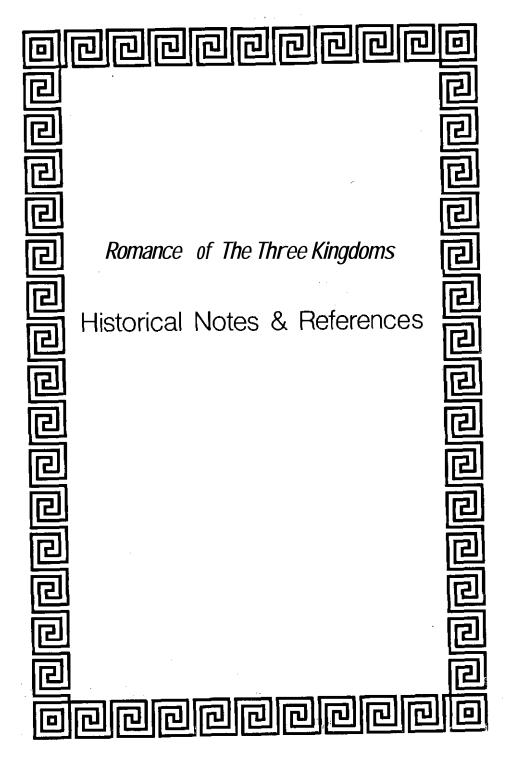
Please use the following as a guide:

Vowels are pronounced as in English, except for vowel-consonant combinations shown below.

Xi should be pronounced as Shi Xu should be pronounced as Shu Si and Oi should be pronounced as Chi Zhu should be pronounced between Zoo and Jew An at the end of a word should be pronounced En Ang at the end of a word should be pronounced An C should be pronounced as Ch

For example, when saying Master Cao Cao's name pretend you're saying "good-by" in Hollywood Italian twice, "Cao Cao". When saying the name of master Liu Yan first pronounce Li and U separately so you say Lee Ooh. Then pronounce Yan like the Japanese currency-Yen.





Romance of The **Thee** Kingdoms

INTRODUCTION

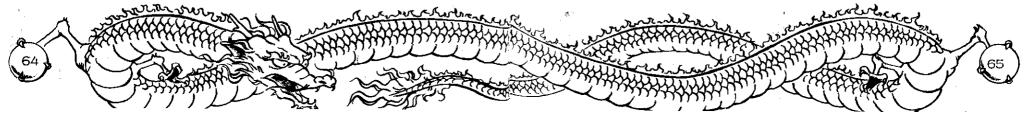
Koei's Romance of The Three Kingdoms is based closely on a Chinese historical novel of the same name written by Lo Kuanchung sometime in the fourteenth century. It is by no means necessary to have read the novel to enjoy the game, but a passing familiarity with some of the characters and general premises may might make the game more exciting. This introduction and the following chapters provide just such a cursory introduction to the novel.

Those wishing to pursue the novel in its original version may wish to pick up C.H. Brewitt-Taylor's English language translation, published by Charles E. Tuttle and Company under the title *Romance of The Three Kingdoms*. Any large library should have it, and most well stocked book stores will have it or be able to order it. For those interested, Chinese language versions are available under the title San *Kuo Chih Yen* -/. while Japanese language versions of the novel are available under the title San *Goku Shi*.

Romance of The Three Kingdoms is a somewhat fictionalized account of the 120 years of Chinese history that stretches from the fall of the strong and centralized government of the Later Han Dynasty in A.D. 168 to China's division into three separate kingdoms, Wei, Shu and Wu, and eventual reunification under the first Chin Emperor in A.D. 265.

In China there were two Han dynasties. The first, called the Early Han, fell in A.D. 8 after more than two hundred years of successful government Many factors contributed to the collapse but the most important was continued infighting among Consort families, nobles close to the emperor and his court.

In A.D. 25 the second Han, a continuation of the first, appeared. This restored dynasty is now referred to as the Later Han. In an attempt to avoid repeating mistakes of the past, measures were taken to control the power of consort families. However, these measures brought a new weakness into the system. In order to hold the power of consort families in check, a rigid etiquette was developed. The Emperor was kept secluded: he did not leave his palace and had virtually no direct contact with anyone on the outside, including his own ministers. However, the ladies of the palace and the eunuchs who



Romance of The Three Kingdoms

INTRODUCTION

attended them, the only "males" allowed to reside in the palace, were in constant contact with the emperor. It was through them that he learned news of the outside and heard opinions. Soon the eunuchs started shaping this information to suite their own ends.

Firmly establish& in the center of government, eunuchs took complete control of the civil service, selling titles and power for gold. To the scholar class, who thought of the civil Service as their own and positions something to be earned by success on competitive examinations, this came as a blow.

Military provincial officials found that they were **crity** able to keep their **positions** with costly gifts to the eunuchs, and that in turn meant subjecting the general population to horrible pressure. Taxes were unreasonably high and large amounts of labor were demanded by the government. Popular revolts were not uncommon and hatred of the eunuchs by officials grew as incompetents were promoted by reason of payment and good officers were degraded for unwillingness or inability to do the same.

For many years the central provinces of China had been swept by an epidemic for which an itinerant magician by the name of Chang Chueh discovered a cure. Whether Chang had some medical skill, or the epidemic was susceptible to faith healing is not clear. In any case, before long Chang had an army of faithful followers convinced that they owed their lives to him and his magic. In A.D. 184 Chang decided to exploit his success by taking up arms against the eunuch dominated government.

Thus began the Yellow Turban Rebellion, so called because of the headdress which Chang's followers wore. and with the Yellow Turban Rebellion Romance of The Three Kingdoms opens.

The government, with its military and civil service rotted from within, found itself largely relying on soldiers of fortune to squash the rebellion. However, once the rebellion was crushed many of these soldiers of fortune went on to seize power for themselves, which further precipitated the downfall of the Latter Han dynasty. Of these soldiers of fortune one of the most shrewd and successful was a general named Cao Cao (P.81). After eliminating Tung Cho, Lu Po, Yuan Shao(P.85), Yuan Shu(P.85) and a host of other *rival* generals, he ruled North China as the King of Wei, persecuting the remaining members of the Latter Han.

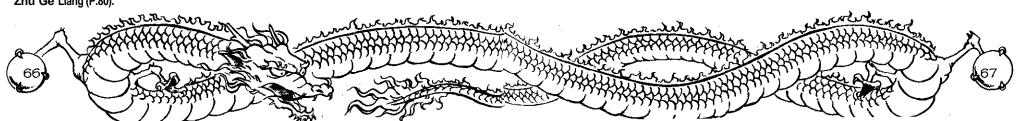
Another general, a man by the name of Liu Bei (P.84), rose to fame during the rebellion and in time came to rule over Szechwan as the King of Shu. Liu Bei had sworn brotherhood to two men of legendary power, Guan Yu (P.78) and Zhang Fei (P.83) in what was know as the "peach garden oath". However, his greatest asset was his advisor, Zhu Ge Liang (P.80).

Liu Bei was, however, relatively weak. The main obstacle keeping ever territory hungry Cao Cao from controlling all of China was a general named Sun Qian. Sun Qian had inherited from his father and older brother the rich kingdom of Wu, south Of the Yangtze river. When Cao Cao felt ready to cross the Yangtze to take the kingdom of Wu, Sun Qian and Liu Bei formed an alliance, and the combined efforts of their military commanders, Zhou Yu (P.79) and Zhu Ge Liang, proved sufficient to crush Cao Cao's forces and halt his advance. After this victory Liu Bei established himself in Szechwan, ruling as the King of Shu. With Cao Cao in Wei and Sun Quan (P.82) in Wu the precarious three-way balance of power that gave the era its name was born.

The alliance between the kingdoms of Shu and Wu did not last long. Guan Yu, one of Liu Bei's generals, antagonized Sun Quan and was killed in an armed struggle. Liu Bei vowed to conquer Wu, against the advice of Zhu Ge Liang, who wanted to improve relations with Wu and invade the common enemy of Wei. Liu Bei led a personal expedition against Wu and suffered a disastrous defeat, dying soon afterwards.


Liu Bei was succeeded by his son, a moronic weakling. However, out of loyalty to Liu Bei, Zhu Ge Liang decided to serve him and try to improve the Shu kingdom's fortunes. He managed to make peace with the kingdom of Wu and kd several expeditions against Wei. However, Zhu Ge was overwhelmed with work and handicapped by a lack of able subordinate generals, so these campaigns all ended in stalemates. Compounding matters was the fact that the Wei commander Sima Yi (P.79) whose family had become increasingly powerful in the Wei court, was Zhu Ge's tactical equal, or close. Finally, Zhu Ge Liang died of physical exhaustion.

By the time that Zhu Ge died the Sima clan had usurped much of the power of Wei and subjected Cao Cao's descendants to as much cruelly as Cao Cao had subjected the Han emperors. Wu and Shu were both weak, leaving them vulnerable to the Wei kingdom. Wei invaded Shu and even though Jiang Wei(P.89), the commanding Shu general, did everything he could, he was overwhelmed by the numerical strength of the invading Wei force. Based on the success of that final attack, Suma Yen, Suma I's grandson, came to rule China as the first Chin emperor and the Three Kingdoms period came to an end.



PLOT SUMMARY

Romance of The Three Kingdoms opens with a scene in which Liu Bei (P.84), Guan Yu (P.78), and Zhang Fei (P.83) swear an oath of brotherhood under fully blossoming peach flowers. Liu Bei is to be eldest brother, but all three promise to act with their minds united as one and ties closer than those of blood. "We were not born on the same day but we seek to die together," they said.



It was the end of the Second Century and China's second Han Dynasty was about to collapse. The palace was tearing itself apart with a power struggle and peasants, suffering from natural disasters and continued merciless government, were at the edge of rebellion.

While this was going on. Chang Chueh, an itinerant magician who called himself "Father of the Way of Peace" tried to take over the country with the support of a peasant cult that worshiped him. The rebels bound theirs heads with yellow turbans, and thus were called the Yellow Turban Rebels. The rebellion expanded as far as Loyang, the capital, causing even greater strife in the palace.

The Emperor then issued an edict that called for everybody to fightagainst the rebels. Accordingly, a great number of powerful and aspiring men from many regions

gathered to fight against the rebellion. Among them were Cao Cao (P.81), an unscrupulously resourceful man later to found the Wei Kingdom; The cruel Dong Zhuo (P.96), who cams from a remote region; Lu Pu, who became Zhuo's right hand man; and Liu Bei who was later to found the Shu Kingdom.

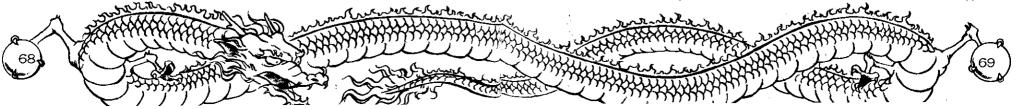
Taking advantage of the confusion, Dong Zhuo seized power in the capital, of Loyang. He set up an emperor he could influence and took complete control of civil government. Because of Dong's great power, Cao Cao and another general named Yuan Shao(P.85) fied Loyang and sought shelter elsewhere. Later, the two allied for the purpose of overthrowing Dong Zhuo. Realizing that there was danger around him,, Dong transferred the capital to Ch'angan. He also burned Loyang to the ground when leaving it for good measure.

Once in Ch'angan, Dong Zhuo grew even crueler and more ambitious. However, Wang Yun, a senior civil servant. decided to stop Dong. Realizing mat he could not attack directly, Wang used his daughter as bait to create a triangular love affair involving Dong and his loyal lieutenant Lu **Bu (P.84).** The scheme worked brilliantly. The two fought and Dong was killed by Lu. However. with Dong dead what central government there was fell apart and generals in every region of the country began doing what they could to extend their own power.

Among these generals was Cao Cao. Because of both his ruthlessness and intelligence. he was known as "a capable man in an orderly world but a dangerous man a chaotic world" and as "a hero in a chaotic world but a cunning and dangerous man in a peaceful world".

Another was Liu Bei, a distant descendent of the royal family of the Han dynasty and founder of the Shu Kingdom. His father died young and Liu Bei made his living by selling straw sandals and weaving grass mats. Upon the outbreak of the Yellow Turban Rebellion, he saw an opportunity to distinguish himself and set out to bread up the rebels. After several victories he was promoted to magistrate of a small district, but was dismissed after only a few months. Liu Bei then sought refuge with his friend, Gong Sun Zan (P.90). Subsequently, he wandered from place to place.

After Dong's death, the group that had banded together against him broke up, with each member going his separate way. Lu Bu steadily strengthened his power. Cao Cao, Gong Sun Zan and Yuan Shao began to lay separate plans, but with the same goal -control of the entire country. Yuan Shao drove Gong Sun Zan to suicide. Cao Cao seized control of Yenchou and planned to strike Cao Zhen of Hsuchou, were Liu Bei happened



PLOT SUMMARY

to be sheltered.

Liu Bei fought against Cao Cao under Cao Zhen. Cao Zhen had left a will decreeing that, should he be killed in battle, Liu Bei would be the one to take over Hsuchou. Cao Cao's advance was stopped but Cao Zhen was killed and Liu Bei agreed to take over. Later. Lu Bu, who had just been defeated by Cao Cao, came to seek shelter with Liu Bei. Liu Bei did not fully trust the treacherous Lu Bu, but neither was he sufficiently on his guard. He was attacked by Lu and forced to seek shelter with his former enemy, Cao Cao. Lu Bu took control Of Hsuchou, taking Liu Bei's wife and children hostage, Cao Cao decided to give Liu Bei governorship of Yuchou, rejecting his officers' advice to kill him. He explained that "Liu Bei is too great a hero to be killed. If I kill him, people in this area will lose faith in me". Instead, he attacked Hsuchou and killed Lu Bu.

From then on, Cao Cao continued to gain power while the Emperor grew continually more distraught over the situation. The Emperor secretly ordered a general named Dong Jiang to murder Cao Cao. Dong Jiang put together a seven-member team for the job. Liu Bei. whose life had taken several strange and sudden turns by this point, was among those who agreed to participate.

In 99 A.D.. Cao Cao, feeling the time was right to kill Liu Bei, led an army to Kuantu. Liu Bei's troops were too weak to put up an effective fight and Guan Yu and Liu Bei's wife were forced to surrendered to Cao Cao. Liu Bei himself escaped.

Cao Cao admired Guan Yu as a person. Instead of holding him for ransom or torturing him to death, Cao Cao treated him with courtesy, hoping that Guan Yu would serve him, Guan Yu showed his gratitude by scoring a major victory for Cao Cao at the battle of Paima. After the battle Guan Yu went back to Liu Bei, to whom he felt an overriding loyalty, leaving a polite farewell letter for Cao Cao.

The Battle of Kuantu was waged between Yuan Shao of the north and Cao Cao. The battle lasted for six months and might have continued longer had not Yuan Shao been betrayed by one of his officers. Acting on information he had obtained from Yuan Shao's advisor, Cao Cao was able to defeat Yuan with a relatively small force. By winning the war against this stronger any, Cao Cao obtained a chance to unify the north.

Liu Bei, who had been among Yuan Shao's allies and supporters, realized that he was in an extremely dangerous position and turned to Liu Biao (P.100) of Chingchou for shelter. At Chingchou, Liu Bei was treated as an honored guest, and led a peaceful life for seven years. However, he also became depressed for want of a goal in life. His thighs grew fat since he didn't ride a base. In China today the phrase "grief over fat thighs" has come to mean depression from lack of activity.

It was during this time of grief that the most significant event in Liu Bei's life took place. He learned the famous general Zhu Ge Liang's (P.80) whereabouts, and decided to ask him to serve as commander-in-chief of an army. As a friend of Zhu Ge's put it "There is no one who understands the conditions in the country as well as Zhu Ge Liang." This knowledge gave Zhu Ge the potential to wield a greet deal of power. For this reason Zhu Ge was called the Sleeping Dragon or the Lurking Dragon.

Zhu Ge Liang, however, was not the sort of man to undertake a task easily. Although Liu Bei visited Zhu Ge's house twice, he was sent away each time on the pretext that Zhu Ge was traveling. On the third visit Liu Bei spoke with Zhu Ge Liang. After Liu Bei explained his request Zhu Ge Liang agreed to serve as commander-in-chief. The phrase "Liu Bei's three visits" are used in China today when someone obtains a favor from a senior using a combination of politeness and persistence. Liu Bei said to Zhu Ge Liang: "The Han dynasty is falling apart. I wish to restore order but am weak, ignorant and do not know what to do. Only you, master, can lead me from darkness. How happy I would be if you would do so!"

Zhu Ge Liang replied: 'Ever since the Yellow Turban Rebellion one bold man after another has arisen. Cao Cao was not as powerful as Yuan Shao, but Cao Cao triumphed by finding openings and then using his resources effectively to exploit them. Now he is all-powerful. He controls an immense army and through his control of the court, the various feudal lords as well. You have not the resources to even think of opposing him. The Suns have held their territory in Chiangtun for three generations. Make an alliance with Sun Jian (P.94). Since many are eager to get their hands on it, Chingchou should be taken first and made as a home base. I have studied the stars and know that Liu Biao, master of Chingchou, is going to die soon. After you have captured Chingchou take control of Ichou. Lead an expedition to the capital, there the people will give you a warm welcome. The Han dynasty will be restored once you have firmly established yourself in the capital and are in a position to control the entire empire".

Zhu Ge Liang's plan to control the empire was later called the "plan to divide the empire into three parts.' Liu Bei placed the utmost bust in Zhu Ge, which brought some complaints from Guan Yu and Zhang Fei, who felt relegated to second place. Liu Bei explained it saying "Zhu Ge is to me as a fish is to water". By this he meant a naturally perfect fit.

At that time it was Cao Cao who had power in the capital. In order to attack Liu Biao and Liu Bei in the South, he raised an army. Liu Bei was living at Hsiangjang, unaware Of Cao Cao's entry to the area.

Cao Cao invaded the South and Liu Biao died of an illness shortly afterwards.



Romance of The Three Kingdoms

PLOT SUMMARY

Knowing that he could not resist, Liu Bei together with his oldest son Liu Cong decided to flee. However, they brought with them 100,000 peasants, with the idea of saving them from Cao Cao In order to transport these people, LiuBei ordered Guan Yu to prepare several hundred ships and meet him at Chiangling. When some of military advisors suggested that from a tactical point of view his behavior was foolish. Liu Bei said: "In order to complete my great task of unification of the country I will need a great deal of popular support. I cannot abandon these people". Liu Bei was the sort of person who often sought virtue but was also capable of great lapses of responsibility. Liu Bei did take a real risk in saving the peasants, but when he found himself being overtaken by the enemy **army** he abandoned his own wife and son.

Cao Cao's army did eventually catch up with Liu Bei's troops at Ch'angan. There. Zhang Fei managed to hold off Cao Cao's army at a bridge with just 20 men. Liu Bei barely escaped and his wife and son were only saved by. Zhao Yun's (P.82) bravery.


Liu Bei's defeat was followed by an encounter with Lu Su (P.102). a messenger sent by Sun Jian, who sought an alliance with Liu Bei. Liu Bei then reciprocated by sending Zhu Ge Liang to Sun Jian. Zhu Ge Liang talked with Sun's tacticians, saying that "Although defeated, Liu Bei still has Guan Yu, a legion of veterans and a naval force. Cao Cao's army is far from home and the men are worn out. The army can do no more. Now if you. General., will assist Liu Bei, Cao Cao can certainly be damaged and forced to retreat northward. Then you will be strong and firmly established at Wu, while Liu Bei will occupy Shu. The country will thus be broken into three pieces".

With this exchange began preparations for the war between Sun Jian and Cao Cao. Cao Cao's army was stationed along the Yangtze River. Led by Zhou Yu, Sun Jian's army was assisted by Liu Bei's troops. The two forces met at Red Wall. Cao Cao had a total force. of 800,000 men,. while the allied forces of Liu Bei and Sun **Jian** were only 30,000 strong. However, Sun Jian controlled a port city, which had a superior navy.

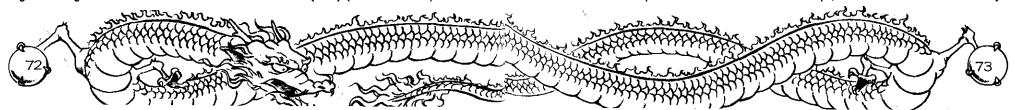
It was November 208 A.D. Cao Cao's any took up position on the north side of the Yangtze river, while the allied faces took the south. Sun Jii's commander, Zhou Yu, thought the best way to defeat Cao Cao would be an incendiary attack. In order to convince Cao Cao that he need not fear such an attack, Zhou Yu had an old general suggest just such an attack in front of men known to be spies for Cao Cao. He then had the general whipped for recklessly suggesting an unworkable plan.

For Cao Cao, the area was the only part of the empire left to be conquered. About 30 yeas **before**, he had opened a new era in war-torn China by calling for men to fight against Dong Zhuo. Now it was Liu Bei and Sun Quan (P. *) (son of Sun Jian) who were confronting Cao Cao. Cao Cao had spent months and years in battle to attain Control of the country, and now the and was in sight, tie reflected on old memories. If only the allied force could be beaten, the country would be all his.

A number of Cao Cao's generals were worried by the fact that Zhu Ge Liang was assisting Zhou Yu. It was then that a general named Pang Tong(P.98) but known as the "Phoenix Fledgling" came to visit Cao Cao. 'Phoenix Fledgling' was one of the most intelligent men in the country, often compared with Zhu Ge Liang. Cao Cao was planning a water borne attack. The "Phoenix Fledgling" suggested that Cao Cao link ships together with iron chains so the ships could easily navigate the violent waves and winds of the river. Cao Cao liked the idea. When warned by **aclisors** that "Phoenix might be in conspiracy with Zhu Ge Liang," Cao Cao replied that "Anyone using fire depends upon the wind. This is now winter and only west winds blow. There will be neither easterly nor southerly winds. I am on the north-west and the enemy is on the south bank. If they use fire they will destroy themselves. I have nothing to fear". As for the allies, they were waiting for favorable winds to carry out their incendiary attack.



"Without favorable winds, the fire scheme will be like a rice cake mitten on the wall" said all the allied generals. Thus Zhu Ge Liang proposed that Zhou Yu "Call the winds and summon the rains", Five hundred men built an altar at which he prayed. The winds started to change direction, and a full-force south-east Wind began to blow. Pretending to surrender. an allied ship was allowed to approach Cao Cao's command vessel. It then set Cao Cao's ship on fire. All Cao Cao's other ships, attached to one another as they



were, burned and sank. The whole of the Yangtze Rive was veiled in flames. In the midst of the fire. Cao Cao escaped.

After the Battle of Red Wall, Liu Bei's power steadily grew. The clever Sun Quan induced him to marry his sister, hoping to gain politically by the match. Zhou Yu warned Sun Quan, saying "Feeding Liu Bei would be like raising a tiger cub as a pet". However, Zhou Yu fell ill and died, and the marriage never took place.

The Shu district had been rich since ancient times and Liu Bei wanted to make it his own. However, three years after the Battle of Red Wall, Cao Cao was eyeing the same land. The Phoenix advised Liu Bei to take control of the Shu area immediately, even if it meant taking drastic action. Liu Bei raised an army to take the area and put the Phoenix in charge of it. Three years after his invasion, Liu Bei finally obtained control over Shu and the precarious balance of the Three Kingdoms was established.

Fighting between the three kingdoms-Cao **Cao's** Wei, Sun Own's Wu and Liu Bei's Shu continued without truce. At Chingchou, Guan Yu fought for Liu Bei against Sun Quan, while at Hanchung. Liu Bei and Cao Cao both claimed the right to govern the district.

At that time, Cao Cao conquered Hanchung. Liu Bei had earlier won the battles of Chingchou and Hanchung, but Cao Cao took them both back again. However, he eventually retreated from Hanchung, saying "It is a pity to discard drumsticks (Hanchung), but they are not worth eating'. Therefore, Liu Bei came to rule Hanchung.

In the meantime, Guan Yu surrounded Fanch'eng, part of the Wei Kingdom, forcing Cao Cao to send a supporting army. Guan Yu caused Cao Cao a great deal of anxiety with gorilla attacks on the area. Suma I therefore advised Cao Cao to ally with Sun Quan. He suggested that Cao Cao leave control of the area south of the Yangtze river to Sun and attack Guan from the rear. Cao Cao followed his advice and fwmed a secret alliance with Sun Quan, his enemy since the Battle of Red Wall. They plotted together to attack Guan Yu from both sides.

Guan Yu had no idea what was going on behind his back. After being invaded he tried to escape to Shu, but was captured by Sun Quan's army and, together with his oldest son Guan Ping(P.88), executed. His head was sent to Cao Cao, who prepared sacrifices and performed rites for the honored dead.

On New Year's day in 220 A.D., Cao Cao died in Loyang at the age of 66. His eldest son, Cao Pi (P.93). succeeded him and was able to mount the throne. His first action was to change the name of the reign to Huang-Chu.

At that time Liu Bei was beset by a number of problems, not the least of which was

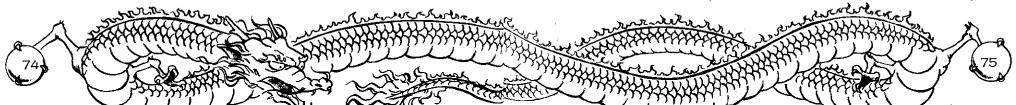
Cao Pi's assent to the throne. Zhu Ge Liang and other subordinates expressed their hopes that Liu Bei would become emperor in order to prolong the Han line. Upon hearing this. Liu Bei succeeded the late Han emperor and changed the name of the reign to Wu -Yuan.

Liu Bei's hatred of Sun Quan for killing Guan Yu never dissipated. Despite the opposition of subordinates who warned him not to attack Wu, Liu Bei raised an army to seek revenge. The decision stemmed from emotion, not military wisdom.



In the beginning of the battle, Liu Bei's army moved swiftly toward the Wu district. However, they were soon too exhausted to fight and many supplies were lost. The dead bodies of Liu Bei's troops were so numerous they almost dammed up the Yangtze river. Liu Bei, meanwhile, escaped to Paitich'eng. At Paitich'eng, an ailing Liu Bei, realizing he was nearing death, summoned Zhu Ge Liang from Ch'engtu to hear his will. He said to Zhu Ge: "The attainment of emperorship is now in your hands. You must safeguard the kingdom and complete the great work. If my son Liu Chan(P.101) can be helped, help hi. But if he proves to be a fool then take the throne yourself." Zhu Ge replied: "I could never do otherwise than wear myself to the bone in the service of your son. whom I will serve till death". Liu Bei then said to his sons, "After my death you are to treat the prime minister (Zhu Ge Liang) as you would your father and be not remiss, for thereby you will fulfill your father's hopes". On April, 223 A.D.. Liu Bei died at the age of 63.

In May, 17-year old Liu Chan succeeded his father. He was not a bad man, but one of only ordinary capabilities. He left state affairs to Zhu Ge Liang, who placed a great burden on himself. In an attempt to fulfill his master's last wish, Zhu Ge frantically dealt



PLOT SUMMARY

with state problems. He reestablished friendly ties between Wu and Shu, while subduing rids in the south. In and out of the state he restored order.

In the Wei Kingdom, Cao Bei died and was succeeded by his son, Cao Jui, who was named Emperor Wen. Meanwhile, political instability prevailed throughout the Wei district. Wu took advantage of this and started to invade Wei. Zhu Ge Liang also saw that this was a good chance. Both the Wu and Shu kingdoms were ready to attack Wei from both sides: Wu from the east and Shu from hs west. In 227 A.D. Zhu Ge Liang decided to personally lead the any to battle, placing government at home in Liu Chan's hands. Before departing, however, he presented a commemorative speech on the expedition:

"The late emperor accomplished but half of his great task before his death. At this moment the empire is in three parts. and our country is weak. This is a critical moment for us. Still, ministers are not remiss in the capital, and loyal and devoted soldiers sacrifice their lives abroad, for they still remember the special kindness of the late emperor and wish to show their gratitude to him by service to your majesty. Therefore it would be indeed fitting that you should extend you holy virtue to glorify his memory by stimulating the will Of your officers. Your majesty should not lose himself in the pursuit of mean things, quoting phrases to confound the eternal principles of rectitude and so preventing remonstrance from honest men..."

In Wei, the whole city was thrown into turmoil. Cai Jui, however, maintained serenity. His army met Zhu Ge Liang's in full force, prepared for victory. Zhu Ge Liang placed Ma Su (P.97) in charge of an important operation. Ma Su took a crushing loss, in large part because he did not follow Zhu Ge Liang's orders closely enough. Due to this mistake, the Shu army found itself unable to advance.

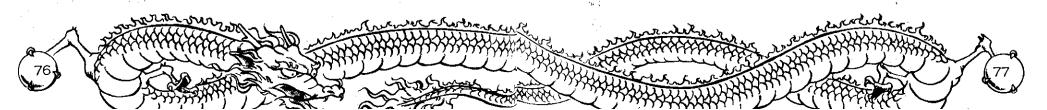
Zhu Ge Liang therefore ordered Ms Su's execution as a gesture of apology to the soldiers. He explained that "Even if a devoted man commits only one mistake. discipline must be maintained Fairness is the value that is needed most in true leadership."

Zhu Ge then Presented a second plan to attack Wei. First, so as not have another mistake like Ma Su's the entire army was put through training designed to increase discipline. The heart of the plan was to strike first, hit hard and win a quick victory. By contrast, the Wei commander Suma I intended to fight a long war, slowly bleeding the enemy until it was too exhausted to fight. Zhu Ge was warned by his doctors not to travel a long way for battle,-but personally led his army anyway. His enthusiasm and pace were such that it seemed that "he would slow only when dead."

It was in 234 A.D. at Wuchang Plain that the battle of the century began, a contest of clever tricks and careful strategy. When the Shu army struck, the Wei troops retreated, and when Zhu Ge struck Suma I retreated. Eventually the battle came to a stalemate and Zhu Ge fell ill. In August Zhu Ge Liang died at the age of 54.

After the death of its commander, the Shu army secretly began to withdraw; Suma I followed the retesting army, but was unsure of Zhu Ge Liang's death. Zhu Ge realized that once he was dead Suma would not hesitate to make a full attack, so as a last order had a wooden model of himself made. Suma saw this model and, believing that Zhu Ge was still alive, fled the battlefield.

Zhu Ge Liang was a man of great intelligence. but he failed to carry out his master's last request-to restore the Han line and return to the capital city of Loyang. Suma I, on the other hand, seized all power in the Wei government and his grandson established the Chin Dynasty, unifying the empire and ending Romance of the Three Kingdoms.



Yu

1. Guan



Guan Yu was large framed and more than six-and-a-half feet tall. Known both as one of the five most powerful leaders of the Shu Kingdom and for his long beard, he was often referred to as "The Duke with the Beautiful Beard."

When Liu Bei(P.84) raised an army to oppose the Yellow Turban Rebellion, he swore an oath of brotherhood with Guan Yu and Zhang Fei(P.83). All three scrupulously honored the oath and were as devoted to each other as real brothers.

Guan Yu was known for his high loyalty. When taken hostage by Cao Cao (P.81) of the Wei Kingdom, he was offered a chance to

become Cao Cao's subordinate but refused. Instead, he bought his freedom with a small favor to Cao Cao and returned to Liu Bei. He was, however, later killed together with his oldest son when a base he had been placed in charge of was attacked by Cao Cao and Sun Quan (P.82) of the Wu Kingdom.

In life Guan Yu was respected as a general dedicated to the arts of both pen and sword. In many regions of China today, people worship him as a god. There are also two temples dedicated to his memory in Japan, one in Kobe and the other in Yokohama.

2. Huang Zhong



A subordinate of a master called Liu Biao(P.101), who owned a district named Chingchou, Huang Zhong was placed in charge of a district called Changsha. However, when attacked by Liu Bei's(P. 84) army during the Battle of Red Wall, he willingly surrendered in order to serve Liu Bei. Latter, during a fight with Guan Yu (P.78), Huang's horse broke his leg and Huang was thrown. Guan Yu, however, allowed Huang to fetch a new horse and resume the fight.

After that Huang Zhong decided to serve Guan Yu's master, Liu Bei. He won many battles under Liu Bei and played a major role in Liu Bei's attack on the Shu kingdom. He personally defeated Xia Hou Yuan (P.87). one of Cao Cao's (P.81) best generals. Sometimes known as "the old general", Huang Zhong's name is now used in China when referring an old man with great spirit.

3. Sima Yi



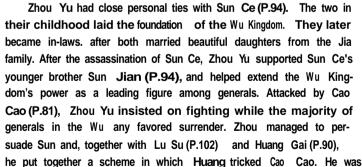
Sima Yi laid the foundation for the Chii Dynasty by serving four generations of the Wei kingdom: Cao Cao (P.81), Cao Pi(P.93), Cao Zhi, and Cao Fang. He was succeeded by his son Sima Zhao, and grandson Sima Yen, who established the Chin Dynasty He first sewed Cao Cao as part of the civil service but was appointed to the military rank of general when it became apparent that he had an unusual flare for tactics.

In Romance of The Three Kingdoms. Sima Yi appears as a somewhat timid counterpart to general Zhu Ge Liang(**P.80**) of the Shu kingdom. On one occasion. Sima had his troops carry out a

delaying action against the army of the Shu Kingdom knowing that the Shu army was running out of supplies and that Zhu Ge Liang, its commander, was nearing death. It was a good idea but Zhu Ge, realizing Sima's weakness, had a wooden model of himself made shortly before his death. This model was set up in a field and when Sima saw it he was scared off.

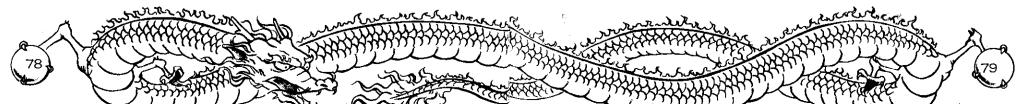
Sima was also known as "the man with the wolf's neck" because of his strange ability to turn his neck 180 degrees and. look backwards.

4. Zhou Yu



a competent naval leader and helped win the battle of Red Wall.

Later, Zhou Yu successfully defeated Liu Zhang (P.101) of Ichou and Zhang Lu (P.95) of Hanchung. However, he died at the age of 36 after falling ill on his way to attack



Cao Cao. It is said that his plans and schemes were, somehow, all known to Zhu Ge Liang (P.80). He had a fair complexion and was well versed in music. No matter how drunk Zhou was, should a musician make a mistake he would recognize it and turn around to glare at the man.



5. Zhuge Liang


Known as the Sleeping Dragon or the Hidden Dragon, Zhu Ge Liang was recommended to Liu Bei (P.84) of the Shu Kingdom by Xu Shu(P.92), an advisor who flatly declared that Zhu Ge could provide more and better service than any other man. Liu Bei visited Zhu Ge's cottage three times in order to win his help. On the third visit Liu Bei explained to Zhuge Liang his plan to "divide the Empire into three". Zhuge Liang was impressed with the plan. From then on, their relationship was like that of a fish to water. Liu Bei was the water; Zhu Ge Liang was the fish.

Zhu Ge helped defeat Cao Cao's(P.81) army by acting as a messenger to Sun Jian(P.94). He also played a key role in assisting Liu Bei to enter Shu without shedding blood. Later, when Liu Bei was the Emperor of Shu, Zhu Ge became Minister. After Liu Bei's death, he supported Liu Bei's incompetent son by managing the Shu Kingdom for him. Zhu Ge made two plans, commemorative of his late master, to attack the Wei Kingdom. These schemes were so clever that everyone cried upon hearing them.

Zhu Ge Liang died of illness while fighting his arch rival Suma Yi. Zhu Ge was not a particularly good field officer but, as commander in chief, he was considered one of the most able men in history.

Romance of The Three Kingdoms

6. Cao Cao



Cao Cao's legal grandfather was a palace eunuch and his grandfather's adopted son, Cao Cao's father, obtained a position by effectively offering bribes, Deeply embarrassed by his family, Cao Cao become an accomplished liar from childhood. At age 20, he took advantage of his keen wits and become a police officer. He fought the Yellow Turban Rebellion, and then helped to overthrow Jiang Wei(P.89).

Later, he established himself firmly in power by appointing one of his puppets Emperor and, with the help of Liu Bei(P.84), defeated Lu Bu(P.84), Cao Cao then killed Yuan Shao(P.85) at the Battle

of Kuantu, and fought with Liu Bei who was then sheltered at Chingchou. At the Battle of Red Wall, the allied armies of Liu Bei and Sun Quan(P.82) set Cao Cao's entire fleet on fire, but Cao Cao escaped completely unharmed and eventually rose to be King of Wei.

Cao Cao was said to have loved poetry, but also to have been extremely cold natured. More than anything. he is the villain of tie novel. Early in the story, Cao Cao is traveling and stops at the house of an old friend and sworn brother of his father's The host knows that Cao Cao is wanted by the authorities, but greets him warmly and goes inside the house to prepare a meal. The man, realizing there is no good wine in the house, goes out to buy some.

"The two travelers sat for a long time. Suddenly they heard at the back of the house the sound of a knife being sharpened. Cao Cao said: 'He is not my real uncle; I am beginning to doubt the meaning of his going off. Let us listen'. So they silently stepped out into the straw hut at the back. Presently someone said:

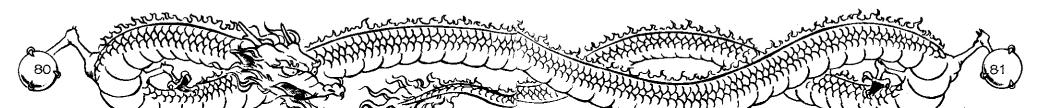
" 'Bind before killing eh?'

" 'As I though?, said Cao Cao, 'Now unless we act first we shall be taken'.

"Immediately the dashed in and slew the whole household, male and female, in all eight persons. After this they searched the house: in the kitchen they found a pig bound ready to kill.

Cao Cao's companion laments that they have made a great mistake. to which Cao Cao replies

" 'I would rather betray the whole world than let the world betray me."



Romance of The Three Kingdoms

7. Sun Quan



Sun Quan th

Sun Quan, the second son of Sun Ce's (P.94) young brother Sun Jan, ruled the Wu Kingdom at the age of 19. His accomplishments as a ruler were not notably brilliant, but he was an extraordinary man with three superior subordinates, Zhou Yu(P.79), Lu Meng(P.102) and Lu Xun(P.99), all of whom remained loyal to him throughout his rule.

Politically, he was flexible and bold. At the Battle of Red Wall, Sun Quan joined forces with Liu Bei (P.84) and Zhu Ge Liang(P. 80) in an attempt to defeat Cao Cao (P.81). At the Battle of Iling, he allied his forces with Cao Cao to kill Guan Yu(P.78) and took over

the entire region of Chingchou. While the Wei and Shu Kingdoms were engaged in war, he established the Wu Kingdom as an independent state in the Chiangtun area.

He was decisive and was said to be a competent leader. At a meeting with his army commanders before the Battle of Red Wall, he rallied the fighting spirit of his men by instantly calling for a war against Cao Cao. He then suddenly cut a nearby table in two and said he would do the same to anyone who disagreed with his decisions in the future.

8. Zhao Yun



Zhao Yun first served Gong Sun Zan(P.90) in the fight to break up the Yellow Turban Rebellion. Later. he became Liu Bei's(P.84) subordinate. Zhao Yun was well known for his courage. Once. when Cao Cao (P.81) was attacking Ch'angpan. he fought with Liu Bei's baby son tucked under his robe. Upon his return, Liu Be said to him: ""I can have more babies, but I may never have such a great captain as you," and for emphasis threw the baby aside. Liu Bei's remark so moved Zhao Yun that he replied: "Were I ground to powder I could not prove my gratitude".

Zhao fought in many wars and earned a great reputation. He is especially remembered for a brilliantly enacted withdrawal at Hanchung after unexpectedly running into Wei's troops. At the Battle of Ch'ishan, in spite of the fact they he was 70 years old, he defeated three young generals of Wei and took one of them hostage.



9. Zhang Fei

Zhang Fei is best known for having swom brotherhood to Liu Bei(-P.84) and Zhu Ge Liang(P.80) in the "peach garden oath". He stood six feet three inches tall, had a pointed chin and a 'tiger's' mustache and a voice that is said to have sounded like thunder. When Liu Bei was defeated at the Battle of Ch'angan. he held off Cao Cao's (P.81) pursuing army with only, 20 warriors placed at a. bridge.

Zhang Fei liked to drink more than any other character in Romance of the Three Kingdoms. He paid men senior to him due respect, but treated those beneath him brutally. He was killed in his

sleep by subordinates just before setting out to fight the army of the Wu Kingdom. Liu Bei is said to have instantly felt his brother's death at the sight of the, messenger.

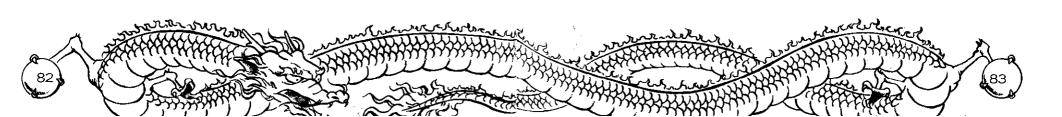


Io. Ma Chao

Ma Chao's father Ma Teng(P.97) was killed during one of several attempts to assassinate Cao Cad-P.81)~ After that, Ma Chao sought revenge for his father's death. He attempted, together with Han Sui, to raise an army to attack Cao Cao and was forced to take refuge with Zhang Yu at Hanchung. Hanchung was subsequently attacked by Liu Bei(P.84). At first Ma Chao fought Liu Bei but, amazed by Liu Bei's charisma, surrendered to Liu Bei and went on to play a major role as a general of the Shu army.

Ma Chao's bravery was considered to be nearly the equal of Zhang Fei's (P.83). Upon hearing of Ma Chao's reputation Guan

Yu(P.78) asked Zhu Ge Liang about him. Zhu Ge flattered Guan saying that "If there is anyone superior to Ma Chao in the empire, it is you, general."



11. Liu Bei



Liu Bei, a descendant of the Han line, established the Shu Kingdom and become its first emperor. In his early years he earned a living by selling straw sandals and by weaving mats. When the Yellow Turban Rebellion broke out he decided to raise an army in order to bring about peace in the empire. It was then that he twk the "peach tree oath", promising brotherhood to Guan Yu(P.78) and Zhang Fei (P.83). For a long time Liu Bei wandered the country participating in various battles and experiencing occasional defeats. He took shelter on occasion with Ceo Zhen. Cao Cao(P.81), Yuan Shao (P.85) and Liu Biao (P.101).

Liu Bei then met Zhu Ge Liang (P.80). Zhu Ge Liang had a plan to divide the empire into three parts, which Liu Bei thought workable. Liu Bei won the Battle of Red Wall, seized the Shu district end gradually expanded his territory. When Guan Yu was assassinated by Sun Quan (P.82), Liu Bei sought revenge but before the opportunity arose was himself assassinated by Lu Xun (P.99). He died et the age of 83.


Liu Bei may not have been a statesman to equal his rivals, Cao Cao and Sun Quan, but he had a great deal of charm, which he used es his foremost weapon. He was said to have had large ears and good peripheral vision.

12. Lu Bu

Lu Bu lived at the end of the second Han Dynasty. He is best known for coming to the city of Loyang to participate in a plot led by Ho Chin to kill the palace eunuchs. He later decided to join Dong Zhuo (P.96) and cut off his former master's head, which he brought to Dong es a gift. Later, both men fell for the same women and Lu killed Dong.

After killing Dong, Lu Bu traveled around the country visiting Yuan Shao (P.85), Yuan Shu(P.85). and other generals. He finally came to Liu Bei (P.84) for shelter. He came to serve Liu Bei, but soon betrayed him to return to Yuan Shu. This betrayal forced Liu Bei

to leave the area and go to Cao Cao (P.81). Because of his treachery and brutality Lu Bu was called The Wolf or The Hawk. He was a superb archer and horseman.



Yi Ji was serving Liu Biao (P.101) at the same time Liu Bei (P. 84) was staying at Chingchou under Liu Biao's protection. Yi Ji was attracted to Liu Biao's strong personality. He thus decided to warn Liu Biao that he was going to be assassinated at an upcoming meeting. From then on, Yi Ji served Liu Biao es a loyal subordinate and acted as a messenger to the Wu kingdom.

14. Yuan Shu



Yuan Shu was either one of Yuan Shao's (P.85) nephews or one of his younger brothers. He first became known during the Yellow Turban rebellion and was involved in the massacre of the palace eunuchs, together with Yuan Shao.

1.11

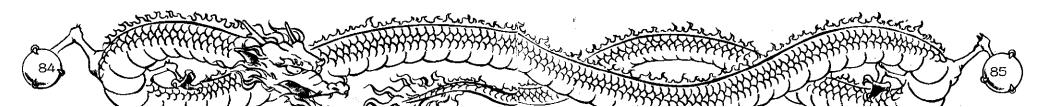
Being ambitious, he planned to establish a vast empire to be ruled by the Yuan family, but he was opposed by Yuan Shao and escaped to Huainen, which he claimed as his own. His love of luxury and ambition cost him any hope of widespread support. Lacking the ability to rule, he was eventually defeated by Cao Cao (P.81) and Lu Bu (P.84).



15. Yuan shao

It was Yuan Shao who led the massacre of the peace eunuchs. When Dong Zhuo (P.96) entered the capital city of Loyang, Yuan Shao fled. afraid of Dong Zhuo's power. Later, when Cao Cad-P.81) celled for an alliance among regional leaders to overthrow Dong Zhuo, Yuan Shao became a major figure.

Yuan Shao had no interest in restoring the Han line, but rather endeavored to extend his own power. He retreated during a battle with Cao Cao after two of his most important subordinates were slain. Proud of coming form a prominent family, Yuan Shao had many noble traits but his lack of ambition finally led to the destruction of the





16. Jia Xu

Well known from his early years as an extremely competent tactician, it was he who advised Li Zhi to occupy Ch'angan after Dong Zhuo's (P.96) murder. and drove Lu Bu (P.84) away from the palace. Later, as one of Zhang Xiu's subordinates, he managed to see through all of Cao Cao's (P.81) schemes and thus avoid his attacks. At the battle of Kuantu. however, Jia Xu surrendered to Cao Cao, disdaining Yuan Shao's (P.85) offer of a position. From that point on he served Cao Cao, and Cao Cao's son.

17. Guo Jia



On the recommendation of Gu Yu, Guo Jia was allowed to become one of Cao Cao's(P.81) subordinates. He masterminded the water-borne attack on Lu Bu (P.84) which brought victory even though several previous attempts had failed. At the battle of Kuantu, he predicted that Sun Ce (P.94) would not be able to attack Cao Cao from the rear. This prediction proved correct when Sun Ce was assassinated shortly there after. It was also Guo Jia who insisted on taking over Chingchou. which was in Liu Bei's(P.84) hands. Guo Jia died at an early age.

18. Kuo Tu

Kuo Tu served Yuan Shao (P.85). He strongly advised Yuan to fight Cao Cao(P.81) at the first opportunity.



19. Xia Hou Yuan

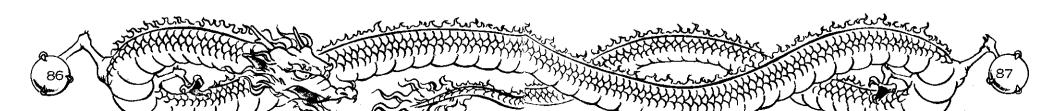
Xia Hou Yuan came from the same family as Xia Hou Dun (P. 87). He served under Cao Cao (P.81) from the time Cao Cao first raised an army and participated in a variety of battles. He was considered to be among the bravest of men. He married one of Cao Cao's sisters. As a general under Cao Cao, he led his troops to victory when Ma Chao (P.83) and Han Sui attacked the Chang Pass. He was later killed in battle by Huang Zhong (P.78).

20. Xia Hou Dun

Xia Hou Dun was said to have been a nephew of Cao Cao's (P.81) paternal line. After Cao Cao raised his army, Xia Hou Dun participated in many battles and his reputation grew. During the fight against Lu Bu (P.84) Xia Hou Dun was struck in the left eye by an arrow. He pulled out the arrow, together with the eye, and ate the eye saying "I dare not throw away the essence of my parents". After that, he was called 'Blind Xia Hou" to distinguish himself from his brother, Yun

21. Gan Ning

Gan Ning was a general in Sun Quan's(P.82) army. He led the Wu Kingdom's naval force, the mast powerful of the time. Shortly before the Battle of Red Wall, he lead an amphibious attack that defeated the naval forces of both Xia Hou Mao and Zhang Yun.



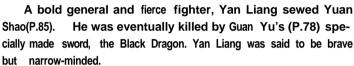
Romance of The Three Kingdoms



22. Guan Ping

Raised as Guan Yu's (P.78) son, Guan Ping was actually adopted by Guan Yu during Guan Yu's journey to rejoin Liu Bei(P. 84) after obtaining his freedom from Cao Cao (P.81). Guan Ping held several important positions, but was killed together with his father at Chingchou while guarding a castle against an allied attack by the Wei and Wu kingdoms.

23. Yan Liang



24. Wei Yan

When Cao Mai attacked Liu Bei (P.84), Wei Yan helped repel the invasion and then himself escaped, finding shelter with Han Xuan of Changsha. Later, when Liu Bei's army attacked Han Xuan. Wei Yan was serving with Huang Zhang, one of Han Xian'sgenerals, and the both of them surrendered to Liu Bei to avoid punishment from Cao Mai. Subsequently, Wei Yan continued to serve under Huang Zhang, but working for Liu Bei, not Han Xuan. He eventually was given the rank of Prefect, but was killed during a battle with Yang Yi.



25. Jiang Wei

Jiang Wei first sewed in the Wei Kingdom but later. attracted by Zhu Ge Liang's(P.80) personality, joined ,the Shu army. When Zhu Ge died of illness on the Wuchang Plain. Jiang Wei, following his master's last wish, carefully constructed a wooden image of Zhu Ge. Sima Yi(P.79) saw this image and, convinced that Zhu Ge was Still alive, fled the battle.

When it came to policy-making in the Shu Kingdom, Jiang Wei was aggressive and determined to expand at nearly any cost. This put him in direct opposition to the more conservative Fei Wei. After Fei Wei's death, however, Jiang Wei often attacked parts of the Wei

Kingdom. In spite of this, the King of Shu surrendered eventually to the Wei Kingdom and Jiang Wei became its subject. He tried to take advantage of this and stage a coupe against the King of Wei, but was killed in the attempt.



20. Xu Zhu

Xu Zhu once fought a battle against, Cao Cao's(P.81) herculean general Dian Wei. Cao Cao, impreesed with Xu Zhu's strength, set a trap to capture him. The trap worked and Xu Zhu agreed to serve Cao Cao. Xu Zhu subsequently won several battles for Cao Cao and helped him escaped from the Battle of Red Wall after his defeat. Because of his brilliance and straightforwardness, Xu Zhu became known as the "Passionate Tiger".

27. Ji Ling

A general serving Yuan Shu(P.85), Ji Ling attacked Hsiaop'ei in an attempt to comply with his master's orders and kill Liu Bei (P. 84). Lu Bu(P.84). however, stepped in and helped Liu Bei by acting as a peacemaker with Yuan Shu. Ji Ling then retreated with his army.



28. Yan Yan

A well known general in the Shu army, Yan Yan was old but as skillful an archer as any young man. When Liu Bei (P.84) attacked the Shu kingdom, Yan Yan fought against Zhang Fei (P.83). Realizing that Yan Yan's defenses were too strong to be easily overrun, Zhang Fei decided to rely on trickery. In front of Yan Yan's spies he claimed that he would lead his army to Lohsien. As Zhang Fei foresaw, Yen Yen waited to ambush him on the road to Lohsien. However, Zhang Fei managed to ambush and capture Yan Yan. From that point on, Yan Yan served obediently in the Shu army.

29. Huang Gai



Huang Gai served three generations of the Sun family: Sun Jian(P.94), Sun Ce (P.94) and Sun Quan (P.82). At the Battle of Red Wall. Huang Gai put together a plan to set Cao Cao's (P.81) fleet on fire. In order to convince Cao Cao that there was no danger of a fire attack, Huang Gai proposed just such an attack in public and had himself whipped one hundred times in front of known spies for suggesting a bad plan. Cao Cao fell for the ruse, and this was the key reason for his defeat.

30. Gong Sun Zan


svo.



A local official before the Yellow Turban Rebellion, Gong Sun's good appearance, voice and practical way of thinking earned him the favor of the region's governor. Because of this favor Gong Sun was allowed to study and become a scholar. Later, Liu Bei(P.84) became Gong Sun's pupil, and like a younger brother. When the Yellow Turban Rebellion occurred, Gong Sun and Liu fought together.

Following the rebellion, Gong Sun established himself in the North and built a strong castle. Yuan Shao (P.85) first laid siege to the castle and then tunneled into it. Rather than be captured by Yuan. Gong Sun and his entire family committed suicide.





Coming from a powerful family in Chingchou, Cai Mao helped Liu Biao (P.101) to take control of the district. In return for this, he was able to place his eldest sister as Liu Biao's second wife, and his niece as the wife of Liu Biao's younger son. Liu Cong. Through these devices Cai hoped to gain the favor of the Liu family. He then attempted to assassinate Liu's eldest son to allow the younger son to come to power. Liu Bei (P.84) was upset by this, so Cai Mao decided the best course of action was to assassinate him and take control directly. However, Liu Bei, acting 'on a tip from Yi Ji (P.85) successfully escaped the attempt.

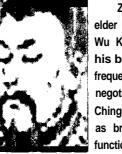
Later. Cai Mao led a naval force for Cao Cao (P.81), but was accused Of treason and executed shortly before the Battle of Red Wall.

32. Gou Yu



Raised by a prominent family, Gou Yu was well known from childhood for his great ability and physical attractiveness. He first served Yuan Shao (P.85) but, disgusted at the latter's lack of ability, left him to become an adviser to Cao Cao (P.81). At the Battle of Kuantu. he encouraged a distressed Cao Cao towards victory. It was he who advised Cao Cao to establish Xian Di as emperor before attempting to extending his power. Gou Yu remained in Cao Cao's favor until he opposed Cao Cao's ascension to King.

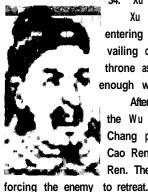
33. Zhu Ge Jin



Julan

Zhu Ge Jin was an adviser to Sun Quan (P.82) of Wu, and an elder brother of Zhu Ge Liang (P.80). Some army commanders in the Wu Kingdom suspected that Zhu Ge might be passing information to his brother in the Shu Kingdom. But Sun Quan trusted him and frequently sent him as a messenger to Shu. He also had Zhu Ge negotiate on Wu's behalf during negotiations over the control of Chingou. Zhu Ge Jin and Zhu Ge Liang are said to have never met as brothers, though they did see each other occasionally at official functions.

Romance of The Three Kingdoms



34. Xu Huang

Xu Huang fought against Xu Zhu(P.89) to prevent him from entering Hsutu after Cao Cao (P.81) ,taking advantage of the prevailing confusion in the country put Xian Di. his own puppet, on the throne as emperor. Cao Cao watched the battle and was impressed enough with Xu Huang to ask him to join his own force.

After the Battle of Red Wall, Xu Huang protected Chiangling from the Wu Army's attacks and also helped Cao Hong(P.92) hold the Chang pass. When Guan Yu(P.78) surrendered Fancheng, where Cao Ren (P.93) was confined, Xu Huang led an army to support Cao Ren. The Wu army joined him and Xu Hung struck to gain ground, to retreat.



35. Xu Shu

Xu Shu received training in the sword when he was a very young man. When he grew older he turned to more bookish study and met Zhu Ge Liang (P.80), who was very impressed with his ability. Xu Shu quickly became a commander under Liu Bei(P.84), who


sought an able man to leadhis army at Chingchou. He was forced to leave Liu Bei when Cao Cao took his mother hostage. However, before leaving he showed Liu detailed military plans he had made and strongly recommended Zhu Ge Liang. When serving Cao Cao (P.81) he did as told, but made it a point to do no more.

36. Cao Hong

with when




A nephew of Cao Cao (P.81), Cao Hong was a loyal Wei subject and served his uncle together with Cao Ren (P.93). During the Battle of Yungyang against Dong Zhuo (P.96), Cao Hong offered his horse to help Cao Cao escape, saying "The empires needs you, not me". On another occasion, when Cao Cao was injured he helped him swim across a major river. At the battle of Kuantu he maintained a defensive force at Wei headquarters, while Cao Cao attacked Wuch ao, where Yuan Shao's (P.85) army kept most of its supplies cached.



One of Cao Cao's (P.81) nephews, Cao Ren was known as a successful and competent commander capable of leading armies to victory. After the Battle of Red Wall, he blocked the pursuit of the Wu army by staying at Chiangling with Xu Huang (P.92). After Liu Bei(-P.84) came to power in Hanchung, Cao Ren defended Fanch'eng from attacks by Guan Yu (P.78). Later, when Sun Quan (P.82) attacked Fanch'eng, he retreated after burning two castles, one at Fanch'eng and the other at Yungyang.

38. Cao Pi



As the second son of Cao Cao (P.81), Cao Pi waged a violent struggle against his younger brother, Cao Zhi, for the throne. He succeeded, first becoming Prince of Wei and then, on the death of his father, becoming first emperor of the Wei Dynasty. More a scholar than a warrior, Cao Pi was a pioneer of literary criticism in China and laid the foundation for a new aristocratic system.

39. SUN Gan

A devoted subject of Liu Bei (P.84), Sun Gan joined Liu Bei's army after being recommended by Tao Qian of Hsuchou. He served as a messenger to Yuan Shao (P.85) when Liu Bei raised an army against Cao Cao (P.81) at Hsuchou. He was also sent to Liu Biao (P.101) to ask him to provided Liu Bei with shelter at Junan. Sun Gan continued to contribute to the Shu army until his death.





40. Sun Jian

The father of Sun Ce (P.94) and Sun Quan (P.82), at age 17 Sun Jian defeated a band of pirates and was made an officer. At age 28 he was involved in the defeat of the Yellow Turban Rebellion and was given a high office in Changsha. At the time allied forces were formed under Yuan Shao (P.85) to defeat Dong Zhuo (P.96), Sun Jian was the first to enter Loyang as a subject of Yuan Shu(P.85), and found a jade seal in an old well.

Later. he fought against Liu Biao (P.101) of Chingcho" under the command of Yuan Shu and showed bravery in defeating Huang Zu's army, although he was killed by an arrow fired by one of Huang's

men. Sun Jian's unfulfilled takes were transferred to his son Sun Ce, who in turn laid the foundation of the Wu kingdom for his grandson, Sun Quan.



41. Sun Ce

A son of Sun Jian(P.94) and a brother of Sun Quan(P.82), Sun Ce was a good friend of Zhw Yu's (P.79) from childhood. Both married beautiful daughters of the Chao family. Sun Ce married the eldest sister while Chou Yu married the second. After his father's death, Sun Ce served Yuan Shu(P.85) for a time but gradually detached himself, built his own power base at Chingung and became known as the "Little Chief of the Feudal Lords". He was killed at age 26 by a poisoned arrow, quite possibly shot by an agent of Cao Cao's (P.81).



42. Tai Shi Ci

www.

Tai Shi Ci served Liu Yao of Yuanchou and fought against Sun Ce (P.94) to the end, even though his entire army had been destroyed. Sun Ce came to admire Tai Shi Ci, so he captured him in battle and took him into his own service. When Tai Shi Ci entered Sun Ce's service, he promised that he would bring 3,000 soldiers if given three days. Then, good as his word, he brought at total of 3,000 soldiers to Sun Ce inside three days. Later, when fighting in Sun Jian's (P.94) service, he was caught in a trap and killed by multiple arrows.



43. Zhang Song

A subject of Liu Zhang (P.101) of Shu, when attacked by Zhang Lu (P.95) he went to Cao Cao (P.81) to seek help. However, Cao Cao ignored his requests and treated him badly, due in large part to his grotesque appearance. Zhang Song then turned to Liu Bei-P. 64), who gave him a warm welcome. Because he was charmed by Liu Bei's warm personality. Liu Bei decided to give him control over the Shu district. Zhang conspired with Fa Zheng and Meng Da to prepare for Liu Bei's takeover of the area. However. Zhang Song was executed after his elder brother Zhang Su informed Liu Zhang of Zhang Song's secret intentiom.

44. Zhang Liao

Zhang Liao served a variety of generals, including Dong Zhuo(P.96) and Lu Bu (P.84). When Lu Bu was killed at Hsiaop'ei by Cao Cao (P.81), Zhang Liao was blamed for negligence and only saved from execution at the last minute by Guan Yu (P.78).

After that, he won several battles under Cao Cao. During one engagement after the Battle of Red Wall, he defeated Sun Quan's (P.82) army of 100,000 men with only 800 troops.

45. Zhang Lu

The leader of a religious group, Zhang Lu followed a set of doctrines first proposed by his grandfather and established an independent state in Hanchung. This state sought peace without discrimination. and did not have martial law, a large police force or exorbitant taxes. This utopia lasted for about 30 years until Cao Cao (P.81) managed to take over the area after a series of battles. Following Cao Cao's takeover, Zhang Lu became ,a general in Cao Cao's army.

Romance of The Three Kingdoms

48. Cheng Yu

A strategist in Wei, Cheng Yu enjoyed Gou Yu (P.91) and Cao Cao's (P.81) deepest trust. Although he was said to cooperate poorly with others, Cheng Yu often bore responsibility for running Cao Cao's headquarters when Cao Cao was not present, and together with Gw Yu played a major hand in laying the foundation for the Wei Kingdom. He strongly opposed Cao Cao's receiving Liu Bei(P.84) as a guest, and even went so far as to suggest that Liu Bei should be assassinated.



47. Cheng Pu


The oldest general in Wu, Cheng Pu was highly loyal to Sun Gan (P.93), and fought with him against the Yellow Turban Rebellion. He subsequently served Sun Gan's son. Sun Ce (P.92), with a similarly high degree of loyalty. After Sun Ce's death. he worked together with Zhang Zhao for Sun Quan (P.82). Cheng Pu was generous and displayed an ability to find and employ good men

8. Dong Zhuo

Dong Zhuo was a key figure in the ruin of the second Han Dynasty and the subsequent rise of the Three Kingdoms. When young, Dong Zhuo traveled widely. Later, he took advantage of the Yellow Turban Rebellion and a power struggle within the palace to take power in Loyang.

After taking power, Dong Zhou committed a host of atrocities, including plunder and murder, which horrified the people of Loyang. He transferred the capital to Ch'angan, where he stole gold, silver and gems from the tombs of earlier Chinese emperors. His conduct angered and distressed many people. When Wang Yu and Lu Bu (P.84) assassinated him, the body was displayed publicly amid

widespread rejoicing.




Known es White Eyebrows. Ma Su was one of Ma Liang's younger brothers. The subject of great praise by Zhu Ge Liang (P. 80), Ma Su followed Zhu Ge Liang as Secretary of the Shu Kingdom. During the war of Chieht'ing. when the Shu Kingdom waged war to take the central area of the country, he confronted Zhang He of Wei. Ma Su disobeyed one of Zhu Ge Liang's orders, and in so doing forced Zhu Ge Liang to retreat. Later, despite the personal pain it caused him, Zhu Ge publicly executed Ma to maintain military discipline.

80. Ma Dai

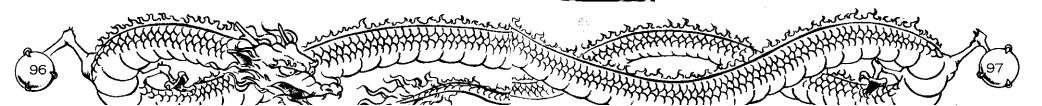


Ma Dai's cousin Ma Teng(P.97) made several attempts on Cao Cao's (P.81) life but was caught and executed. After his cousin's death, Ma Dai fled to his homeland in order to escape possible punishment by Cao Cao. Later, together with Ma Chao (P.83), he raised an army to attack Cao Cao. His plan failed, however, forcing him to seek shelter with Zhang Lu (P.95) of Hanchung. Later, he fought against Liu Bei(P.84) under Zhang Lu's command, while Ma Chao worked for Liu Bei to overthrow Cao Cao. Both Ma Dai and Ma Chao fought several battles on behalf of Shu.



51. Ma Teng

The father of Ma Chao (P.83), Ma Teng was tall and had a frightful face, but a warm personality. Part Mongolian, Ma Teng had a large force of good soldiers serving under him at Hsiliang. He was part of a conspiracy, organized by **Dong** Cheng, to assassinate Cao Cao (P.81). The plan failed and Ma Teng was forced to flee. Later. Ma Teng was killed while making a second attempt on Cao Cao's life. His two sons were also part of the attempt and Ma Chao was the only one left alive. He swore to take revenge and to rule Liig.





52. Mi Zhu

A loyal servant of Shu, Mi Zhu was one of Liu Bei's (P.84) greatest assets. Caning from a prominent family, he was also a wealthy man in his own right. He went so far as to support Liu Bei financially when Liu Bei's headquaters wee taken by Lu Bu(P.84). Before Liu Bei entered Chingchou. Mi Zhu was sent as a messenger to Liu Biao (P.101) who ruled the area.

53. Wen Chou



Wen Chou served Yuan Shao (P.85) and, together with Yan Liang (P.88), was well known as a man of great power. During a battle between Yuan Shao end Gong Sun Zan (P.90) he almost killed Gong Sun but was stopped when Zhao Yun (P.82) came to Gong Sun's defense. Wen Chou met hi end at the hands of Cao Cao' s(P.81) army et the battle of Kuantu.


54. Pang Tong



Said to have been Zhu Ge Liang's(P.80) intellectual equal, Pang Tong was called the Phoenix Fledgling, while Zhu Ge Liang was known as "the Hidden Dragon". Xu Shu (P.92) once said to Liu Bei(P.84): "If you could find either the Hidden Dragon or the Phoenix Fledgling, you could restore order to the empire."

Pang Tong wes directly responsible for Cao Cao's (P.81) defeat at the battle of Red Wall. Pang Tong managed to convince Cao Cao that tying all his ships together with iron chains would allow them to navigate rough waters better. The reel purpose was to make it easier for Sun Quan (P.82) and Liu Bei, with whom he was in secret


communication, to set all of Cao Cao's ships on fire. Pang Tong died at age 36, shot by an arrow while on his way to Ch'engtu.



55. Pang De

Pang De, together with Hen Sui, joined the army Ma Chao (P. 83) raised to attack Cao Cao (P.81). He, however, became ill and did not actually participate in the battle against Cao Cao. Later, when Cao Cao attacked Hanchung, Pang De helped Chang Lu and fought against Xu Zhu (P.89). However, when the battle was over he served Cao Cao.

56. Meng Huo



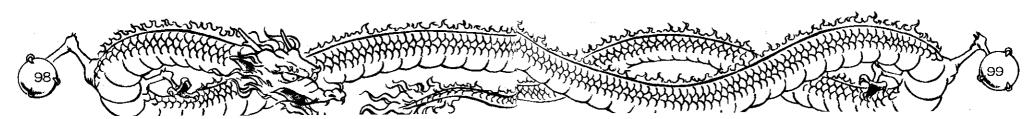
Meng Huo made several attempts to overthrow the Shu government. Following Liu Chan's (P.101) order, Zhu Ge Liang (P.80) captured and released Meng Huo seven times. When captured en eighth time Meng Huo realized he was merely being toyed with and refused to go.

57. Lu Xun



Lu Xun served Sun Quan(P.82) and contributed to the development of the Wu kingdom. After being recommended by Lu Meng(P.102). Lu Xun was allowed to lead the battle against Guan Yu (P. 78) at Chingchou. Although he was young. Lu Xun displayed an impressive flair for tactics and managed to capture Guan Yu. When Liu Bei (P.84) raised an army to seek revenge for this, Lu Xun first extended the battle to exhaust the Shu any and then attacked, forcing Liu Bei to retreat. Liu Bei subsequently fell seriously ill. For this, Lu Xun received a special promotion. He was entirely trusted by Sun Quan but was viewed with reservation by many of Sun Quan's

other commanders.



Romance of The Three Kingdoms"



58. LiRu

Li Ru, one of Dong Zhuo's (p.96) most loyal followers, served Emperor Xian Di as a chamberlain. Li Ru tried to force the emperor and his wife to drink poison tea. When they refused to do so, be killed both of them with his own hands. Li Ru convinced Dong Zhuo to transfer the capital from Loyang to Ch'angan when opposition in Loyang became dangerously strong. Li Ru was responsible for a good deal of plunder in Ch'angan. as well as the defeat of Cao Cao (P.81) at Yungyang.

69. Liu Yan




Liu Yan first served as governor of Yichou and then brought peace and enjoyed widespread popular support as King of Shu. This era of peace ended when Liu Bei(P.84) took over the land.

60. Liu Qi



Liu Qi was the eldest son of Liu Biao (P.101), **ruler** of Chingchou. In large part due to pressure from Cao Mao, Liu Biao greatly favored his second son, Liu Cong, even to the point of awarding him the right of succession that should have belonged to Liu Qi. Realizing his life was in danger, Liu Qi fled Chingchou and received Zhu Ge Liang's (P.80) protection, but soon linked up with Liu Bei(P.84). At this time Cao Cao (P.81) took Chingchou. Liu Qi subsequently took Chingchou back and was made its governor, but died of illness shortly after.



61. Liu Zhang

Liu Zhang succeeded his father as governor of Yiiho". When he heard of Cao Cao's (P.81) plan to invade. he sought the advice of Zhang Song (P.95), Fa Zheng and a variety of others on what to do. The consensus was that the army did not have the means to withstand Cao Cao when he attacked, but rule by Cao Cao was unacceptable. Liu Zhang decided to invite Liu Bei(P.84) in and simply give him the area. Thus, Liu Bei took Yichou without a fight.

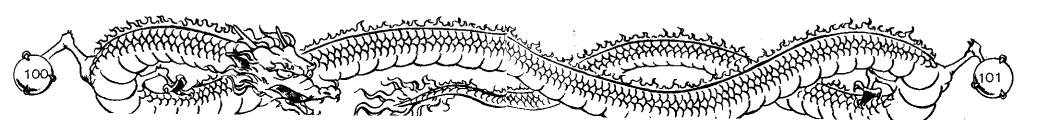
62. Liu Chan

Liu Chan was Liu Bei's (P.84) son and successor as the second Emperor of Shu. During the battle of Ch'angpan, Liu Chan was saved from Cao Cao's(P.81) forces by Zhao Yun(P.82). Unlike his father, who was very wise. Liu Chan was an idiot. In spite of this, the Shu kingdom remained peaceful since he had Zhu Ge Liang (P.80) Jiang Wan, and Fei Wei to actually run things. However, after their deaths, Liu Chan put his trust in a corrupt palace eunuch and the kingdom rapidly fell into decline, becoming easy prey for the Wei kingdom. Later, Liu Chan's name came to be used to refer to an incompetent person.

63. Liu Biao

A member of the Han line, Liu Biao was also well known as a Confucian scholar. He gained control of Chingchou and managed to protect it from several take over attempts staged by Yuan Shao (P. 8.5) and Yuan Shu (P.85).

For about 15 years, Chingchou maintained a state of peace and prosperity. Many famous scholars gathered in the area to study at an institution sponsored by Liu Biao. After 15 years. however, Liu Cong, Liu Biao's son, turned Chingchou over to Cao Cao (P.81) without a fight.



64. Lu Meng

Lu Meng served Sun Ce (P.94) and Sun Quan (P.82). Raised in a poor home, Lu Meng did not initially receive a good education. He was, however, extremely confident of hi own abilities. Under Sun Quan's sponsorship he learned the arts of the pen and sword, showing great aptitude for both. It was Lu Meng who used young Lu Xun (P.99) to defeat Guan Yu (P.78). Shortly after Guan Yu's death, Lu Meng himself fell ill and died. This illness was said to have been the revenge of Guan Yu's ghost.

65. Lu Su



A close friend of Zhou Yu (P.79), Lu Su became one of Sun Quan's (P.82) closest advisors after being introduced to him by Zhou Yu. When Cao Cao (P.81) attacked Sun Quan, Lu Su immediately proposed that Sun Quan form an alliance with Liu Bei (P.84) to defeat Cao Cao. As a result, the allied forces of Sun Quan and Liu Bei won the Battle of Red Wall.

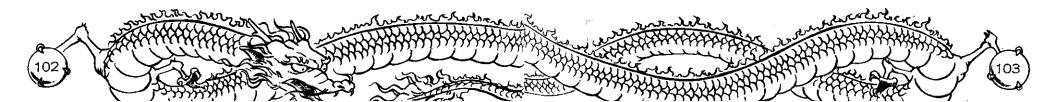
After Zhou Yu's death, Lu Su acted as ambassador to a number of other states. Wu's establishment as a kingdom was largely his doing.

CHRONOLOGICAL TABLE OF ROMANCE OF THE THREE KINGDOMS

Year (A. D.)



Year (A.D.)	Event
184	Outbreak of Yellow Turban Rebellion. Ho Chin appointed
	to suppress the rebels. Cao Cao was 30. Sun Jian 29. and
	Liu Bei 24. Being ambitious. they all rendered meritorious
	service in their respective areas. Liu Bei, Guan Yu and
	and Zhang Fei pledged brotherhood.in a peach garden just
	before going off to fight the rebels
189	Ho Chin was assassinated by palace eunuchs. Yuan Shao
	and Yuan Shu killed as many as 2.000 eunuchs in revenge
	Weanwhile. Dong Zhuo extended his power and conquered the
	capital city of Loyang. Yuan Shao, Yuan Shu, Cao Cao and
	others fled from Loyang.
190	Brave men in almost every region raised armies to
	overthrow Dong Zhuo, who set the capital of Loyang on fire
	and moved to Ch'angan. Cao Cao attempted to kill Dong
	Zhuo
192	Yuan Shao defeated Gong Sun Zan. Wang Yu and Lu Bu
	assassinated Dong Zhuo. Li Zui and Guo Su killed Wang
	Yu and occupied Ch'angan city. Lu Bu escaped. Sun Jian
	died and was succeeded by his son, Sun Ce-
193	Cao Cao defeated Tao Qian. Famines occurred over a large
	part of the country.
194	After Tao Qian's death. Liu Bei came to power in Hsuchou.
195	Defeated by Cao Cao. Lu Bu sought shelter with Liu Bei.
	Sun Ce attempted to take control of Chiangtun.



105

Year (A.D.)	Event
196	While Liu Bei was battling Yuan Shu. Lu Bu took over
	Hsuchou. Cao Cao set up a new emperor and went to Ch'angan
	Liu Bei was captured by Cao Cao but treated kindly.
197	Cao Cao won a battle against Yuan Shu. Sun Ce established
_	an independent state in Chiangtum
198	Cao Cao killed Lu Bu and Lu's adviser Chen Lu
199	Liu Bei joined in a conspiracy to assassinate Cao Cao and
	fled to Hsuchou. Yuan Shu died
200	Liu Bei sought refuge with Yunn Shao. Guan Yu was taken
	hostage by Cao Cao. He rendered meritorious service to
	Cao Cao and was allowed to escape. Cao Cao defeated Yuan
	Shao's army. Sun Ce died and and his son. Sun Quan.
	succeeded him.
201	Liu Bei was defeated by Cao Cao at Junan and took shelter
	with Liu Biao of Chingchou.
202	Yuan Shao died.
204	Cao Cao took Yuan Shao's territory.
205	Cao Cao conquered the northern Kingdom of Wei.
207	Zhu Ge Liang agreed to serve Liu Bei as commander in chief.
	Zhu Ge explained his plan to divide the empire into three
	parts. Liu Bei's first son. Liu Chan. was born-
208	Cao Cao became a minister and raised an army to take the
	south. Liu Bei experienced another defeat at Ch'angan-
	At the Battle of Red Wall, the allied forces of Liu Bei
	and Sun Quan used an incendiary attack to defeat Cao Cao.
209	Liu Bei became a magistrate of Chingchou and married one
	of Sun Quan's younger sisters. Pang Tong came to serve
	with Zhu Ge Liang under Liu Bei.
210	Zhu Ge Liang's counterpart. Chou Yu of Wu, died of
	illness
	Liu Be was welcomed by the people of Shu.
212	Sun Quan made Manking his base.
213	Cao Cao took complete power in Wei. Pang Tong died while
	attacking Lohsien with Liu Rei.

Yaar (A.D.)	Event
214	Liu Bei took control of Ichou. Liu Bei and Sun Quan
	confronted each other over Chingchou.
215	Cao Cao took command of Hanchung. As a result of
	negotiations between Zhu Ge Liang and his elder brother,
	Zhu Ge Jin. Liu Bei and Sun Quan divided Chingchou into
	two parts.
216	Cao Cao became Emperor of Wei.
217	Liu Bei attacked Hanchung. In the same year a plague
	spread throughout the country
218	Cao Cao raised an army to defeat Liu Bei.
219	Liu Bei took control of Hanchung. Guan Yu was attacked
	by both Cao Cao and Sun Quan. Both he and his son. Guan
	Ping. were murdered by Sun Quan. who subsequently took
	Chingchou.
220	Cao Cao died. His eldest son. Cao Pi, changed the name
	of the area under his control to Tai Wei and took the
	throne for himself.
221	Liu Bei established the Shu Kingdom. with Zhu Ge Liang
	as minister. Zhang Fei was murdered by angry subjects
222	Liu Bei raised an army to avenge Guan Yu's murder. He was
	defeated by Lu Xun at the battle of Iling and escaped to
	Paitich eng. Sun Quan established the Wu Kingdom and the
	Three Kingdoms period began.
223	Liu Bei died after leaving his eldest son in Zhu Ge
	Liang's care.
224	The kingdoms of Wu and Shu formed an alliance.
225	The Wei Kingdom made several unsuccessful attacks on the
	Yu Kingdom
226	Cao Pi died of illness. Wu raised an army with the
	intention of fighting the Wei kingdom but was attacked by
	Suma I.
228	Zhu Ge Liang attacked the Wei Kingdom. He executed Na Su,
	who was largely responsible for the defeat. in order to
	_maintain military discipline.
229	Sun Quan became emperor of the Tu Kingdom.

INDEX

Year	Bert
231	Zhu Ge Liang defeated the Wei army, which was lead by Suma
	1.
234	Zhu Ge Liang died of illness at Wuchang plain.
249	Suma i staged a coup and became minister.
251	Suma i died.
252	Sun Quan died.
256	The Shu army lost a major battle against the Wei army.
263	The Wei army entered the Shu Kingdom, the Shu kingdom
	surrendered. The Wei army virtually destroyed the kingdom.
265	Suma I's grandson. Suma Yen, established the Chin Dynasty
	and was its first king
279	The Chin Dynasty raised an army to fight against the Wu
	aray.
280	The Emperor of Wu surrendered to Chin, thereby unifying
	the empire.

SVD-

Ability of soldiers, 44 Age, 42 Animation, 7 Animosity Towards You, 44 Army reorganization. 30 Attack charge, 54 incendiary. 64 regular, 53 simultaneous, 54 trick, 54 Authorization, 36

Battle Display, 49 Battle Display Commands, 51 Body, 42 Build Castle, 34

Calendar, 23 Captured generals beheading, 56 recruiting, 66 Castles see Number of Castles Chaotic World A, 13 Charisma, 43 Commands see Battle Display and, Main Display Computer Personality, 19 Computer Strength, 19 Confining Selections, 19 Covert action, 34

Debt, 25 Demonstration Game see Number of Players Develop land, 33 Diplomatic negotiations, 35 Divide, 63 Earthguakes, 46

Emergence of Cao Cao The, 14 Employed generals, 27 End Game, 61 Events, 47 Experience, 44

Flood Probability, 47 Flood Prevention, 32 Floods, 47 Floppy disk drive systems, 10 Free Generals, 27 Funds, 24

Generals, 41 Generals free. 27 recruiting, 29 see also Captured generals and Mas-

107

INDEX

ters Give. 32 Governor, 24

Hard Disk Drive Systems, 10 Hex Screen Markers, 52 Hints, 59 Horses see Number of Horses

Intelligence, 43 Interest Rates, 25 Introduction, 7, 65

Jade Seal, 44

Keyboard Operation, 9

Land value, 26 Locusts, 48 Loyalty of soldiers. 44 Luck, 43

Master, 24 Master death of, 57 Your Daughter is his wife, 45 see also General Master and subordinate relationship chart, 58 Move, 28, 51 Move See also Swear and Move, and Divide Movement Normal, 53

see also Placing Units and Supplies

sw.

Naval ability, 44 Number of Beautiful Women, 25 Number of Castles, 25 Number of Horses, 26 Number of players. IS Number of Soldiers, 27 Other, 40 Overview. 8 Parameters, IS

Pass, 40 Peasant Loyalty, 26 Placing Units and Supplies, 49 Plague, 47 Plunder, 33 Population, 26 Position, 42 Power, 43 Recruit, 29 Retreat, 54 Rice. 24 Scenarios. 13

Search. 33 Seasonal events Autumn, 47 Spring, 47 Selecting a Master, 18 Send, 28 Service to You, 45 Soldiers recruiting, 30 Special Tax, 29 Standby, 55

Starting the Game, 20 state. 44 State and Region, 23 surrender. 55 Swear and Move, 53 Trade. 37 Train soldiers, 33 View, 30, 39 Viewing Wars Between Computer Controlled Masters. 19 Wander, 38 Wanderer orders available to, 38 war, 49 1.101 War 6.19-13 Conditions for Victory, 50 1 236. Weapons, 44 1908 Sec. Women 20.00 see Number of Beautiful Women

1.175 ,:X7 1. 4. 1.1.1 ang salag Color. $\{1, 1^{n}\}$ $\mathcal{A} = \{\{1, N\}\}$ A ... 15.55 19 A.C. 2.1 1.1.1

Altor.

Romance of The Three Kingdoms